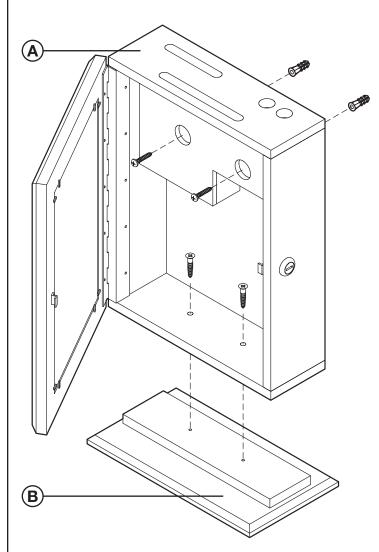


Wood Suggestion Box

Mounting Instructions

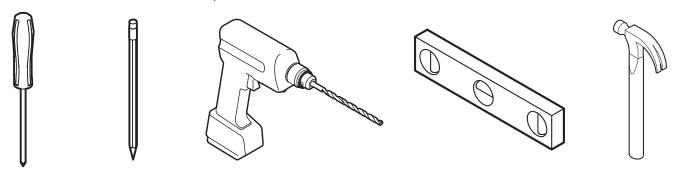
for MODELS 632



PARTS LIST

Item	Description		QTY.
Α	Body		1
В	Base		1
С	Pad of Suggestion Cards		1
D	(\$)	Flat Head Screw	2
Е		Wall Anchor	2
F		Mounting Screw	2
G		Set of 2 Keys	2

TOOLS REQUIRED: Phillips Screwdriver, Pencil, Drill with 3/16" bit, Level, and Hammer



Product Information is available online at: www.adircorp.com For questions or concerns, please call: 845-738-1467

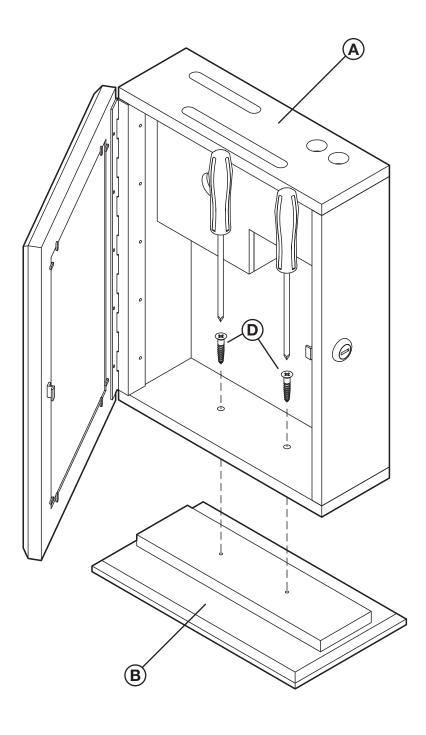


Wood Suggestion Box

Mounting Instructions

for MODELS **632**

To use unit on a flat surface



Page 2 of 3 www.adircorp.com

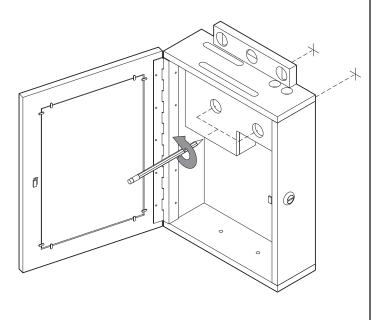
Wood Suggestion Box

Mounting Instructions

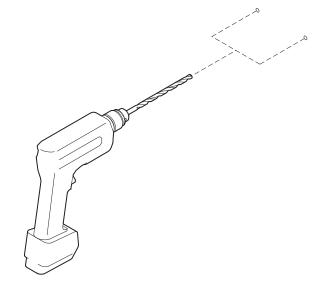
for MODELS **632**

To mount unit to standard wall

1.



2.



3.

