

MEDICAL TABLES



NUMERICAL INDEX

005 24	3130-27 8
006	3130-30 8
00924	3200-27 9
016	3200-30 9
030	3300-279
04025	3300-309
07724	3600-2440
088	3600-27 40
20	3610-24 40
6025	3610-27 40
100-27	3620-2438
100-30	3620-27
200-27	3713-10 40
200-30	3713-1540
300-27	3713-1640
300-30	3770-10 40
1010-27	3770-1540
1010-30	3770-1640
1013-27	6190
1013-30	6196
1020-2712	61986
1020-30	883427
1030-27	8844
1030-3013	885019
1300-27	886031
1300-30	887030
3010-27 6	889029
3010-306	9013-27
3013-27 6	9013-30
3013-306	9044-27
3020-277	9044-30
3020-307	9074-27
3030-27 4	9074-30
3030-304	9105-30
3100-27 9	9133-2716
3100-30 9	9133-3016

9313-27	18
9313-30	18
9704-27	22
9704-30	22
9705-27	22
9705-30	22
9777-27	20
9777-30	20
Ready Room	
1013-27-RR	32
3600-27-RR	35
3620-27-RR	35
7020-RR	37
8890-RR	36
8890-RRFF	34
81360-RR	36

COLOR SELECTORS:

In an effort to stay current, all color selections for individual products can be found online at: www.clinton-ind.com

WHYCLINTON?

Buyers of medical equipment are faced with evaluating clinical needs and justifying expenditures on nearly every purchase. Now, Clinton makes it a whole lot easier on everybody with products that maximize performance and aesthetics while minimizing costs.

Performance. With nearly forty years in medical manufacturing, Clinton has met the evolving challenges of the industry with products that fit the needs of providers, while at the same time maintaining a track record of durability that boasts the best warranty in the business.

Aesthetics. Nobody likes outdated anything, so Clinton has changed its products over the years to reflect the advances in medical practice, design and contemporary decor, making products with appeal in both form and function.

Cost. Bells and whistles are great, but they also drive up costs. On the other hand, why pay more if you don't have to? Clinton products fill needs instead of empty pockets, providing medical professionals with just the right products—at just the right prices.



IMPORTANT NOTE TO DISTRIBUTORS DOING BUSINESS IN CALIFORNIA:

Clinton Industries products drop shipping or to our knowledge being reshipped into California will carry appropriate Safe Harbor Warnings in compliance with California Proposition 65.

For more information on California Proposition 65, go to: www.P65Warnings.ca.gov



ALPHA SERIES TREATMENT TABLES

Clinton Alpha Series Treatment Tables are sleek, smart looking and affordable. From their smooth powder-coated frame to their durable steel construction and knit-backed upholstery, the Alpha Series tables represent one of the best values in their class.

Alpha Series, Treatment Tables feature:

- Gray, powder-coated, all-welded, steel frame
- Adjustable height levelers
- Pre-threaded hardware for easy assembly
- Paper dispenser included
- Rounded corner top
- 2" of firm foam padding (5 cm)
- Adjustable backrest standard on all models
- Choice of upholstery colors
- Fast, easy assembly with basic tools



Straight Line, Treatment Table with Shelving

- Rigid all steel frame
- Adjustable backrest
- Gray, Laminate shelving
- 450 lbs. load capacity under normal use (204 kg)

3030-27	length	width	height		
	72"	27"	31"		
	183 cm	69 cm	79 cm		
3030-30	30" width model (76 cm)				
Flat Top	See model 3300 on page 9				

WARNING: This product can expose you to chemicals, including diisononyl phthalate (DINP), which is known to the State of California to cause cancer.



ALPHA SERIES TREATMENT TABLES

Straight Line, Treatment Table

- Rigid all steel frame
- Adjustable backrest
- 450 lbs. load capacity under normal use (204 kg)

3010-27	length	width	height		
	72"	27"	31"		
	183 cm	69 cm	79 cm		
3010-30	30" width model (76 cm)				
Flat Top	Flat Top See model 3100 on page 9				



WARNING: This product can expose you to chemicals, including diisononyl phthalate (DINP), which is known to the State of California to cause cancer.

⁶ For more information go to www.P65Warnings.ca.gov.

Straight Line, Treatment Table with Shelf and 2 Drawers

- Rigid all steel frame
- Adjustable backrest
- Gray, laminate shelf & drawer unit
- Easy-clean, one-piece, plastic drawers
- 450 lbs. load capacity under normal use (204 kg)

3013-27	length	width	height		
	72"	27"	31"		
	183 cm	69 cm	79 cm		
3013-30	30" width model (76.2 cm)				
Flat Top	See model 3130 on page 8				



WARNING: This product can expose you to chemicals, including chromium, which is known to the State of California to cause cancer or reproductive toxicity.

⁶ For more information go to www.P65Warnings.ca.gov.

Bariatric, Treatment Table

- Plywood top and welded steel frame
- 6-leg design with bolt-through assembly
- Leg levelers
- Gray, laminate full length shelf with H-braces
- 600 lbs. load capacity under normal use (272 kg)

6198	length	width	height	
	72"	30"	31"	
	183 cm	76 cm	79 cm	



WARNING: This product can expose you to chemicals, including diisononyl phthalate (DINP), which is known to the State of California to cause cancer.

⁶ For more information go to www.P65Warnings.ca.gov.



Straight Line, Treatment Table with Shelf

- Rigid, all steel frame
- Adjustable backrest
- Gray laminate shelf
- 450 lbs. load capacity under normal use (204 kg)

3020-27	length	width	height			
	72"	27"	31"			
	183 cm	69 cm	79 cm			
3020-30						
Flat Top	See model 3200 on page 9					

WARNING: This product can expose you to chemicals, including dissononyl phthalate (DINP), which is known to the State of California to cause cancer.

ALPHA SERIES FLAT TOP TREATMENT TABLES

Clinton, Alpha Series, flat top, Treatment Tables combine classic steel construction and traditional upholstery with Clinton affordability to make them a very popular choice for an economical, durable treatment table.

Alpha Series, Flat Top, Treatment Tables feature:

- Gray, powder-coated, all-welded, steel frame
- Adjustable height levelers
- Pre-threaded hardware for easy assembly
- Paper dispenser included
- 2" of firm foam padding (5 cm)
- Choice of 20 upholstery colors
- Rounded corner top
- 5-year, limited warranty
- Fast, easy assembly with basic tools
- 500 lbs. load capacity under normal use (227 kg)

Straight Line, Flat Top, Treatment Table with Shelf & Two Drawers

- Rigid, all steel frame
- Gray laminate shelf & drawer unit
- 450 lbs. load capacity under normal use (204 kg)

3130-27	length	width	height	
	72"	27"	31"	_
	183 cm	69 cm	79 cm	

30" width model (76 cm)



3130-30

! WARNING: This product can expose you to chemicals, including chromium, which is known to the State of California to cause cancer or reproductive toxicity.

For more information go to www.P65Warnings.ca.gov.



Straight Line, Flat Top, Treatment Table

- Rigid all steel frame
- 450 lbs. load capacity under normal use (204 kg)

3100-27	length	width	height
	72"	27"	31"
	182.88 cm	68.58 cm	78.73 cm
3100-30	30" width model (76.19 cm)		



Straight Line, Flat Top, Treatment Table with Full Shelf

- Rigid all steel frame
- Gray, laminate shelf
- Easy-clean, one-piece, plastic drawers
- 450 lbs. load capacity under normal use (204 kg)

3200-27	length	width	height	
	72"	27"	31"	
	182.88 cm	68.58 cm	78.73 cm	
3200-30	30" width model (76.19 cm)			



Straight Line, Flat Top, Treatment Table with Shelving

- Rigid all steel frame
- Gray, Laminate shelving
- 450 lbs. load capacity under normal use (204 kg)

3300-27	length	width	height
	72"	27"	31"
	182.88 cm	68.58 cm	78.73 cm
3300-30	30" width model (76.19 cm)		



WARNING: Products featured on this page can expose you to chemicals, including diisononyl phthalate (DINP), which is known to the State of California to cause cancer.

CLASSIC SERIES TREATMENT TABLES

Clinton Classic Series Treatment Tables are some of our most popular tables. Tough, sturdy 2 1/4" hardwood legs support bolted-frame construction for the ultimate in strength and durability in a wood, treatment table.

Classic Series, Treatment Tables feature:

- Solid hardwood legs
- H-brace construction
- Legs have pre-inserted carriage bolts for easy assembly
- Rounded corner top
- 2" of firm foam padding (5 cm)
- Adjustable backrest standard on all models
- Available in Natural & Dark Cherry finish
- Choice of upholstery colors
- Fast, easy assembly with basic tools

Straight Line, Treatment Table with Shelf and Drawers

- Hardwood legs & H-brace construction
- Adjustable backrest
- Laminate shelf & drawer unit
- 400 lbs. load capacity under normal use (181 kg)

1013-27	length	width	height	
	72"	27"	31"	
	183 cm	69 cm	79 cm	
1013-30	13-30 30" width model (76 cm)			

Flat Top See model 3100 on page 15





WARNING: This product can expose you to chemicals, including chromium, which is known to the State of California to cause cancer or reproductive toxicity.



CLASSIC SERIES TREATMENT TABLES



Straight Line, Treatment Table with Shelf

- Hardwood legs & H-brace construction
- Adjustable backrest
- Full laminate shelf
- 400 lbs. load capacity under normal use (181 kg)

1020-27	length	width	height
	72"	27"	31"
	183 cm	69 cm	79 cm
1020-30	30" wi	dth model (76	cm)
Flat Top	See model 2	200 on page 1	4



WARNING: This product can expose you to chemicals, including diisononyl phthalate (DINP), which is known to the State of California to cause cancer.

For more information go to www.P65Warnings.ca.gov.

Straight Line, Treatment Table

- Hardwood legs & H-brace construction
- Adjustable backrest
- 400 lbs. load capacity under normal use (181 kg)

1010-27	length	width	height	
	72"	27"	31"	
	183 cm	69 cm	79 cm	

1010-30 30" (76 cm) width model

Flat Top See model 100 on page 15

Straight Line, Treatment Table with Shelving

- Hardwood legs & H-brace construction
- Adjustable backrest
- Two-level laminate shelving
- 400 lbs. load capacity under normal use (181 kg)

1030-27	length	width	height	
	72"	27"	31"	
	183 cm	69 cm	79 cm	

1030-30 30" (76 cm) width model

Flat Top See model 300 on page 15

Bariatric, Treatment Table with Shelf

- Plywood top and solid hardwood legs
- 6-leg design with triple bolted corner legs
- Built-in middle leg levelers
- Steel reinforced frame
- Full length, laminate shelf with H-braces
- Pillow included
- 600 lbs. load capacity under normal use (272 kg)

6190	length	width	height
	78"	30"	31"
_	198 cm	76 cm	79 cm

Low Height, Bariatric, Treatment Table

- Same as 6190 with 26" height
- 600 lbs. load capacity under normal use (272 kg)

6196	length	width	height
	78"	30"	26"
	198 cm	76 cm	66 cm







WARNING: Products featured on this page can expose you to chemicals, including dissononyl phthalate (DINP), which is known to the State of California to cause cancer.

CLASSIC SERIES FLAT TOP TREATMENT TABLES

Clinton Classic Series Flat top Treatment Tables feature traditional wood construction and tough, durable upholstery with Clinton affordability to make them one of our most popular choices in a flat top treatment table.

Classic Series, Flat Top, Treatment Tables feature:

- Solid hardwood legs
- H-brace construction
- Legs have pre-inserted carriage bolts for fast easy assembly
- Seamless, rounded corner top
- 2" of firm foam padding (5 cm)
- Available in Natural and Dark Cherry finish
- Choice of 20 upholstery colors
- 5-year, limited warranty
- Fast, easy assembly with basic tools
- 400 lbs. load capacity under normal use (158.75 kg)

Straight Line, Flat Top, Treatment Table with Shelf

- Hardwood legs & H-brace construction
- Full laminate shelf
- 400 lbs. load capacity under normal use (181 kg)

200 -27	length	width	height
	72"	27"	31"
	183 cm	69 cm	79 cm
200-30	30" wi	dth model (76	cm)

WARNING: This product can expose you to chemicals, including diisononyl phthalate (DINP), which is known to the State of California to cause cancer.

For more information go to www.P65Warnings.ca.gov.



Straight Line, Flat Top, Treatment Table

- Hardwood legs & H-brace construction
- 400 lbs. load capacity under normal use (181 kg)

100-27	length	width	height
	72"	27"	31"
	183 cm	69 cm	79 cm
100-30	30" (76	cm) width m	odel



WARNING: This product can expose you to chemicals, including diisononyl phthalate (DINP), which is known to the State of California to cause cancer.

For more information go to www.P65Warnings.ca.gov.

Straight Line, Flat Top, Treatment Table with Shelving

- Hardwood legs & H-brace construction
- Two-level laminate shelving
- 400 lbs. load capacity under normal use (181 kg)

300-27	length	width	height	
	72"	27"	31"	
	183 cm	69 cm	79 cm	
300-30	30" width model (76 cm)			



WARNING: This product can expose you to chemicals, including diisononyl phthalate (DINP), which is known to the State of California to cause cancer.

For more information go to www.P65Warnings.ca.gov.

Straight Line, Flat Top, Treatment Table with Shelf and Drawers

- Hardwood legs & H-brace construction
- Laminate shelf & drawer unit
- 400 lbs. load capacity under normal use (181 kg)

1300-24	length	width	height
	72"	24"	31"
	183 cm	61 cm	79 cm
1300-27	27" wi	dth model (69	cm)



WARNING: This product can expose you to chemicals, including chromium, which is known to the State of California to cause cancer or reproductive toxicity.

STYLE LINE TREATMENT TABLES

Clinton Style Line, Treatment Tables feature easy-clean, flat panel, laminate surfaces and sleek, modern styling, making them a popular alternative to traditional table design.

Style Line, Treatment Tables feature:

- 1 1/8" panel legs with nylon glides (3 cm)
- Vertical spanner for extra support
- Bolt-through, pre-threaded hardware
- Easy-clean laminate surfaces
- Chip-resistant, PVC edges
- Rounded corner top
- 2" of firm foam padding (5 cm)
- Adjustable backrest standard on all models
- Available in your choice of laminate colors
- Choice of upholstery colors
- Fast, easy assembly with basic tools

Treatment Table with Stool

- 3 drawers, storage shelf, adjustable backrest and matching stool that stores neatly under the shelf
- Stool is 17.75" wide x 17.75" deep (sits on floor) (45 cm x 45 cm)
- Self-closing drawers with metal sides and 75 lbs. capacity (34 kg)
- 400 lbs. load capacity under normal use (181 kg)

9133-27	length	width	height
	72"	27"	31"
	183 cm	69 cm	79 cm
0133 30	20" wi	dth model (76	(cm)

Flat Top Option Use -088 after model number

<u>!</u>

WARNING: This product can expose you to chemicals, including chromium, which is known to the State of California to cause cancer or reproductive toxicity.

For more information go to www.P65Warnings.ca.gov.



Cabinet Style, Treatment Table with Drawers & Doors

- Features 3 drawers, adjustable backrest and 1 storage compartment with 1 adjustable shelf
- Flat panel drawers with all steel sides
- Adjustable doors with concealed soft-close hinges
- 425 lbs. load capacity under normal use (193 kg)

9105-30	length	width	height
	72"	30"	31"
	183 cm	76 cm	79 cm

Flat Top Option Use -088 after model number



Treatment Table with Drawers & Shelf

- Two easy clean, plastic drawers, shelf and adjustable backrest
- 400 lbs. load capacity under normal use (181 kg)

9013-27	length	width	height	
_	72"	27"	31"	
	183 cm	69 cm	79 cm	

9013-30 30" width model (76 cm)

Flat Top Option Use -088 after model number



Cabinet Style, Treatment Table with 4 Doors

- Features 4 doors, adjustable backrest and 2 storage compartments each with an adjustable shelf
- Adjustable doors with concealed soft-close hinges
- 425 lbs. load capacity under normal use

9074-27	length	width	height
	72"	274"	31"
	183 cm	691 cm	79 cm
9074-30	30" wi	dth model (76	i cm)

Flat Top Option Use -088 after model number



WARNING: Products featured on this page can expose you to chemicals, including chromium, which is known to the State of California to cause cancer or reproductive toxicity.

STYLE LINETREATMENT TABLES

Cabinet Style, Treatment Table with 4 Doors

- Features an adjustable backrest, 2 storage compartments, 2 sliding doors and an adjustable shelf in each compartment
- Adjustable doors with concealed soft-close hinges
- 425 lbs. load capacity under normal use

9044-27	length	width	height
	72"	27"	31"
	183 cm	69 cm	79 cm
9044-30	30" wi	dth model (7)	6 cm)

Flat Top Option Use -088 after model number



WARNING: Products featured on this page can expose you to chemicals, including diisononyl phthalate (DINP), which is known to the State of California to cause cancer.

For more information go to www.P65Warnings.ca.gov.

Flat Top Style Line Straight Line Treatment Table with Shelf and Two Drawers

- Steel reinforced, pre-assembled plywood top frame
- Coordinating laminate two drawer unit and shelf
- 11/8" panel legs with nylon glides (2.85 cm)
- Vertical spanner for extra support
- Bolt-through, pre-threaded hardware
- Fast, easy assembly with basic tools
- 400 lbs. load capacity under normal use (181.43 kg)

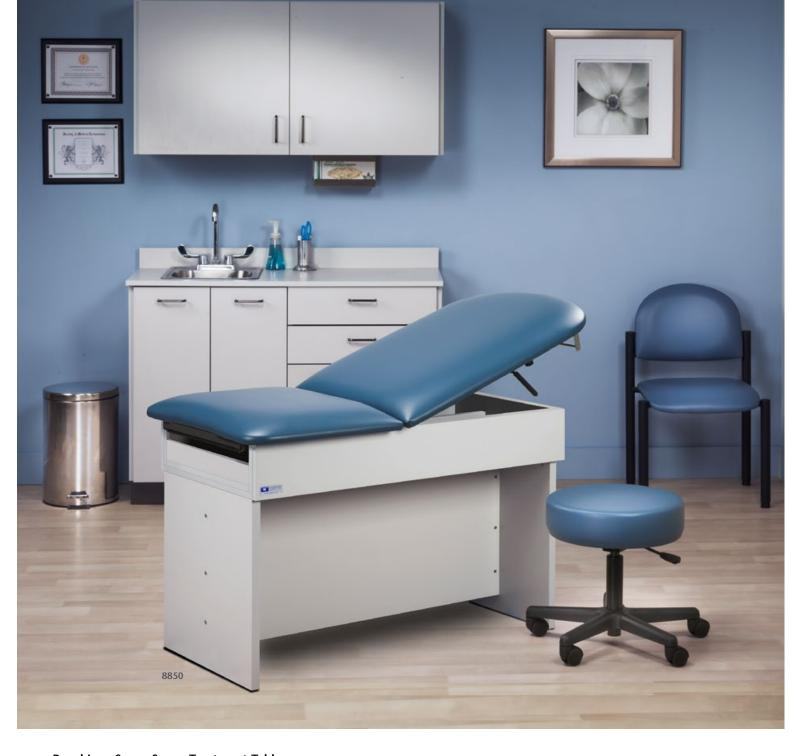
9313-27	length	width	height	
	72"	27"	31"	
	183 cm	69 cm	79 cm	
	30" wi	idth model (76	cm)	

Flat Top Option Use -088 after model number



WARNING: This product can expose you to chemicals, including chromium, which is known to the State of California to cause cancer or reproductive toxicity.

For more information go to www.P65Warnings.ca.gov.



Panel Leg, Space-Saver, Treatment Table

- Panel leg design
- Easy-clean, all laminate construction
- Pull-out, laminate, leg rest extends length of the table
- Adjustable pneumatic backrest
- 400 lbs. load capacity under normal use (181 kg)

850	length	width	height
	58"/72" extended	281/2"	31"
	147 cm/183 cm extended	72 cm	81 cm

WARNING: This product can expose you to chemicals, including diisononyl phthalate (DINP), which is known to the State of California to cause cancer.

For more information go to www.P65Warnings.ca.gov.

19

STEP-UP TREATMENT TABLES



Step-Up Treatment tables are literally and figuratively a "step up" from regular treatment tables. A handy easy-to-use, sturdy, pull-out step stool is built right in, so it stays in place when in use and slides out of the way when stored.

Step-Up Treatment Tables feature:

- Easy-clean laminate surfaces
- All welded, reinforced stool
- Rounded corner top

9777-30

- 2" of firm, foam padding (5 cm)
- Adjustable backrest standard on all models
- Choice of upholstery colors

Step-Up, Treatment Table with Sliding Doors

- Sturdy, all laminate and steel construction
- Handy, steel stool with slip-resistant top pulls out for use, and neatly stores out of the way when not in use
- Stool can be easily changed on site for use on either side of the table
- Adjustable backrest with 2" for firm foam padding
- 2 sliding door storage, accessible from either side of the table
- Non-marking glides for easy positioning

9777-27	length	width	height	
_	72"	27"	31"	
	183 cm	69 cm	79 cm	

Flat Top Option Use -088 after model number

30" width model (76 cm)

WARNING: This product can expose you to chemicals, including disononyl phthalate (DINP), which is known to the State of California to cause cancer.



STEP-UP TREATMENT TABLES

Step-Up, Treatment Table with Doors & Drawers

- Sturdy, all laminate and steel construction
- Handy, steel stool with slip-resistant top pulls out for use, and neatly stores out of the way when not in use
- Stool can be easily changed on site for use on either side of the table
- Adjustable backrest with 2" for firm foam
- 3-door storage accessible from either side of the table
- 2-drawer module can be easily moved for access from either left or right side of the table
- Non-marking glides for easy positioning

9705-27	length	width	height
	72"	27"	31"
	183 cm	69 cm	79 cm

9705-30 30" width model (76 cm)

Flat Top Option Use -088 after model number



Step-Up, Treatment Table with 4 Doors

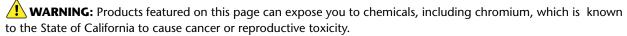
- Sturdy, all laminate and steel construction
- Handy, steel stool with slip-resistant top pulls out for use, and neatly stores out of the way
- Stool can be easily changed on site for use on either side of the table
- Adjustable backrest with 2" for firm foam padding
- 4-door storage accessible from either side of the table
- Non-marking glides for easy positioning

9704-27	length	width	height
	72"	27"	31"
	183 cm	69 cm	79 cm
0704 20	20"	· 1/1 1 / 7/2	X

30" width model (76 cm)

Flat Top Option Use -088 after model number





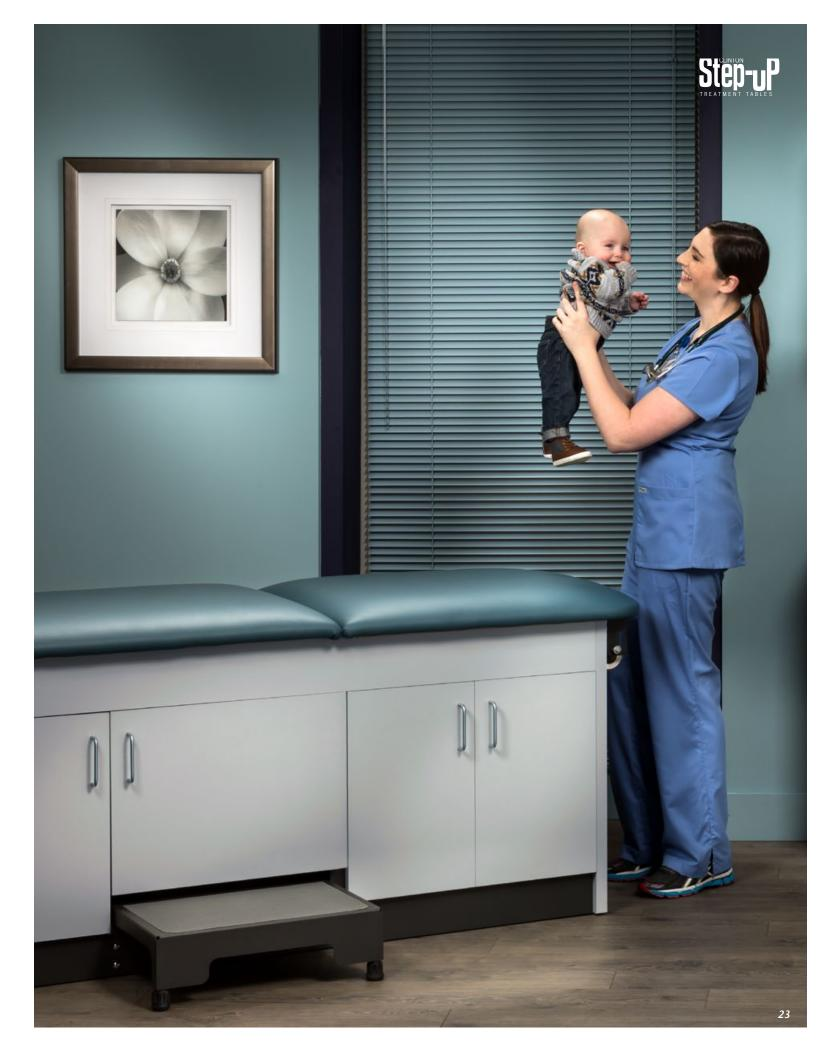


TABLE OPTIONS

Tailor specific tables to meet your needs with a variety of Clinton options.

Options can enhance the functionality of specific tables and are economical to add to many tables.

Please check the availability of options on specific tables by visiting our web site at www.clinton-ind.com

Special Height

• 36" maximum, 21" minimum. When ordering, state desired height to top of pad on table. (91 cm max/53 cm min)

*Option not available on Alpha Series tables. Check for availability on specific models.





• 78" maximum, 54" minimum length for adjustable tops & 48" minimum length for flat tops. When ordering state desired length (table top). (198 cm max/137 cm min & 122 cm min)



Nose hole

Allows patient to lie face down without turning head.
 9"L x 2"W

009	length	width
	9"	2"
	22 cm	5 cm

Safety Strap

• Strap secures with quick fasten hook and loop fastener

077	length	width	
	92"	2"	
_	234 cm	5 cm	_









Small Pillow

20	length	width	height	
	14"	12"	3"	
	36 cm	30 cm	8 cm	_

Large Pillow

60	length	width	height
	13"	20"	3"
	33 cm	51 cm	8 cm

Paper Dispenser

• Accommodates paper rolls from 18" to 21" wide

030	width	height	
	201/2"	4 ¹ /2"	
	52 cm	11 cm	_

Paper Cutter

• Clear plastic with elastic straps.

040

Flat Top Option

- This option has no extra charge, but must be specified when ordering
- For Alpha and Classic Series use flat top model numbers. See pages 8 and 9, and 14 and 15 respectively.

088









SPACE-SAVER TREATMENT TABLES

With the increased demand for health services, modern facilities are being designed with smaller individual exam rooms to maximize space and to provide better service to an increasing number of patients. Clinton recognizes this need for efficiencies in space and budgets and has developed a line of exam tables that provides big advantages in clinical applications and budget appropriations.

All Space-Saver, Treatment Tables feature:

- Easy access height of just 31 inches
- Adjustable backrest
- Pull-out, laminate, leg rest that extends the length of the patient area
- Paper dispenser included
- Extra paper roll storage
- Available in woodtones and solid color laminates
- Wide selection of upholstery colors

Cabinet Style, Space Saver, Treatment Table with Step Stool

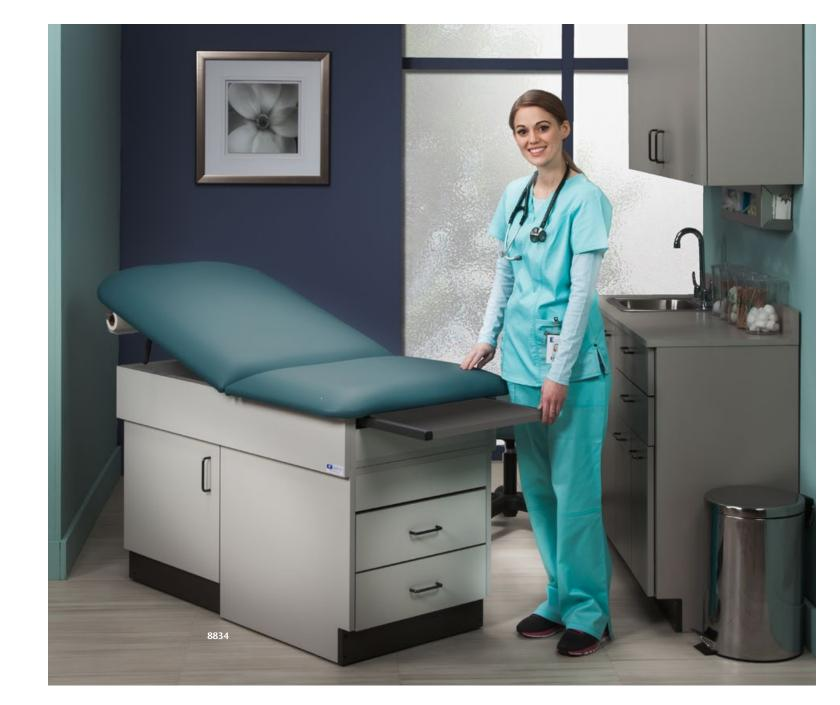
- Cabinet-style design
- Easy-clean, all laminate construction
- Handy, welded steel, pull-out, step stool
- Pull-out, laminate, leg rest extends the table's length
- Plenty of storage
- Side door storage access from either side
- Two drawer storage at the foot of the table
- Adjustable, pneumatic backrest
- 400 lbs. load capacity under normal use (181 kg)

8844	length	width	height
	58"/72" extended	281/2"	31"
	147 cm/183 cm extended	72 cm	81 cm
step stool	ol 16 ⁷ /8"	19 ¹ /2"	73/4"
step sto	43 cm	50 cm	20 cm



WARNING: This product can expose you to chemicals, including chromium, which is known to the State of California to cause cancer or reproductive toxicity.

For more information go to www.P65Warnings.ca.gov.



Cabinet Style, Space-Saver, Treatment Table

- Cabinet-style design
- Easy-clean, all laminate construction
- Pull-out, laminate, leg rest extends the length of the table
- Plenty of storage
- Side door storage access from either side
- Two drawer storage at the foot of the table
- Adjustable, pneumatic backrest
- 400 lbs. load capacity under normal use (181 kg)

334	length	width	height
	58"/72" extended	281/2"	31"
	147 cm/183 cm extended	72 cm	81 cm



27

Pull-out, laminate, leg rest

WARNING: This product can expose you to chemicals, including chromium, which is known to the State of California to cause cancer or reproductive toxicity.

For more information go to www.P65Warnings.ca.gov.

FAMILY PRACTICE TABLES

Clinton Family Practice Tables are perfect for the private practice physician, clinic or urgent care medical facility. Their versatile design, durable construction and multiuse features along with a very reasonable pricepoint make them a popular choice for anyone seeking a cost effective alternative to expensive exam tables.

Clinton Family Practice Tables are available in a variety of styles which offer choices in features, options and price. The 58" length, with a pull-out, laminate, leg rest that extends the length of the table up to 72", makes them a great fit for small exam rooms where space is at a premium.

From economical to very economical, Clinton has a family practice table that is just right for most needs.

All Family Practice Tables feature:

- Easy access height of just 31 inches
- Adjustable backrest

28

- Pull-out, easy-clean, laminate leg rest that extends the length of the patient area
- Available in woodtones and solid color laminates
- Wide selection of upholstery colors





Pull-out, slate, laminate, leg rest



2 drawer storage (8890 & 8870)



2-Position Stirrups



Paper Roll Storage



Airlift Backrest



Both Sides Access (8890 & 8870)



Pull-out step stool (8890 only)



Family Practice Table with Step Stool

- Heavy duty table laminate construction
- Adjustable pneumatic backrest
- Handy, welded steel, pull-out, step stool
- Storage access from either side, so work flow is a full 360° around the table.
- Two drawer storage at the foot end of the table
- Two-position, pull-out stirrups that fold neatly out of sight when not in use
- Pull-out, laminate, leg rest extends the length of
- 400 lbs. load capacity under normal use (181 kg)

8890	length	width	height
	58"/72" extended	281/2"	31"
1	47 cm/183 cm extended	72 cm	81 cm
step stool	16 ⁷ /8"	191/2"	73/4"
3tcp 3t001	43 cm	50 cm	20 cm

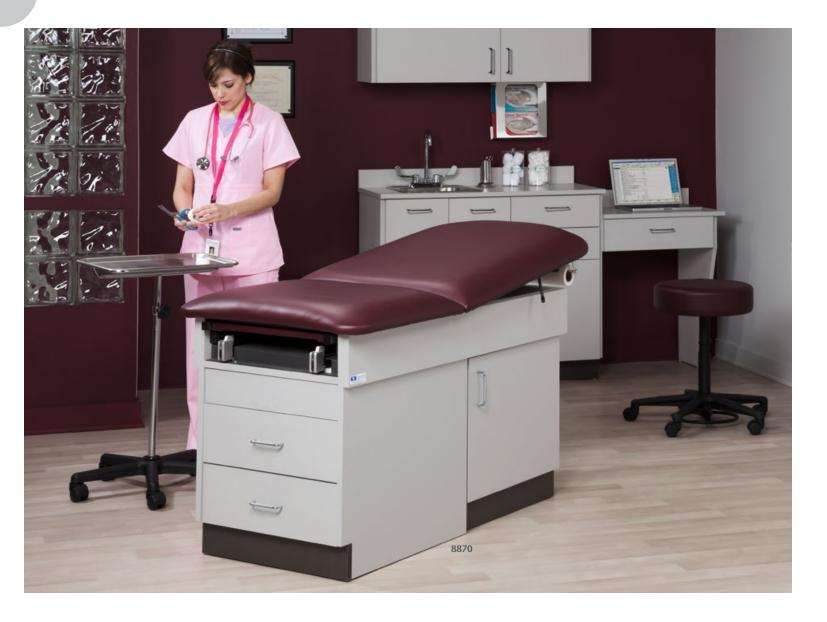
cool in use position

29

Pull-out step stool in stored position

WARNING: This product can expose you to chemicals, including chromium, which is known to the State of California to cause cancer or reproductive toxicity.

FAMILY PRACTICE TABLES





- Heavy duty table laminate construction
- Adjustable pneumatic backrest
- Storage access from either side, so work flow is a full 360° around the table.
- Two drawer storage at the foot end of the table
- Two-position, pull-out stirrups that fold neatly out of sight when not in use
- Pull-out, laminate, leg rest extends the length of the table expanded performance
- 400 lbs. load capacity under normal use (181.43 kg)

8870	length	width	height	
	58"/72" extended	281/2"	31"	
_	147.31 cm/182.87 cm extended	68.58 cm	78.74 cm	



Two-position stirrups

WARNING: This product can expose you to chemicals, including chromium, which is known to the State of California to cause cancer or reproductive toxicity.



Family Practice Table

- Panel leg design
- Easy-clean, all laminate construction
- Adjustable pneumatic backrest
- Pull-out, laminate, leg rest extends the length of the table
- Two-position, pull-out stirrups that fold neatly out of sight when not in use
- 400 lbs. load capacity under normal use (181 kg)

8860	length	width	height
	58"/72" extended	281/2"	31"
	147 cm/183 cm extended	72 cm	81 cm



WARNING: This product can expose you to chemicals, including chromium, which is known to the State of California to cause cancer or reproductive toxicity.

READY ROOM™



an all-inclusive Clinton exclusive

AN ENTIRE ROOM, ONE ORDER NUMBER — ONE PRICE!

The best and most affordable way to quickly furnish an entire room all for a single price.

What you see is what you get— a complete room designed with the essential items you need to set up quickly and easily. Ready Rooms are easy to order, durable enough for years of service, backed by a 5-year limited warranty and look great as they appear in our photos or with your choice of color options.

Save time and save money with this inclusive, exclusive offer from Clinton!

Set up an exam room quickly, easily and affordably with Clinton's Classic Ready Room. This package deal features our best casework, classic wood treatment table and the latest in accessories to make any exam room ready—all at one-stop-shop convenience and a package price.

1013-27 Classic Ready Room

1013-27-RR

(no model substitutions, your choice of Clinton Fashion Finishes and upholstery colors)

- 1013-27 with Adjustable Backrest and Paper Dispenser in your choice upholstery colors
- 8348 Wall Cabinets in your choice of Fashion Finishes
- 8648 Base Cabinets in your choice of Fashion Finishes with stainless steel sink and chrome faucet set included
- 48P Postform Top in your choice of color
- 9810 Large, Tec-Cart, Mobile Work Station with Drawer
- GS-3020 Double, Stainless Steel, Glove Box Holder
- C-40B Premium, Padded, Side Chair in your choice of upholstery colors



33

WARNING: One or more of the products in this grouping can expose you to chemicals, including chromium, which is known to the State of California to cause cancer or reproductive toxicity.

For more information go to www.P65Warnings.ca.gov.

READY ROOM™

Ready Room

an all-inclusive Clinton exclusive

A complete office, well equipped and ready for patients. Clinton's 8890 Family Practice Ready Room package offers big advantages in function at a much smaller price point than other manufacturers.

8890 Family Practice, Ready Room

8890-RR

(No model substitutions. Your choice of laminate and upholstery colors.)

- 8890 in your choice of laminate and upholstery colors
- 8248 Wall Cabinets in your choice of laminate colors
- 8048 Base Cabinets with sink in your choice of laminate colors
- 2135 in your choice of upholstery colors
- GS-3000 Single, Stainless Steel, Glove Box Holder
- TR-20W 20-Quart, Stainless Steel, Waste Receptacle
- C-40B Premium, Padded, Side Chair in your choice of upholstery colors

Get Fashion Finish casework packaged with 5 additional, essential items for the ultimate in modern office function and decor. And best of all, it's easy to order, durable enough for years of service and backed by a 5-year limited warranty.

8890 Family Practice, Fashion Finish, Ready Room

8890-RRFF

(No model substitutions. Your choice of laminates, upholstery colors and fashion finishes.)

- 8890 in your choice of laminate and upholstery colors
- 8348 Wall Cabinets in your choice of Fashion Fnishes
- 8648 Base Cabinets with sink in your choice of Fashion Fnishes
- 48" Postform Countertop in your choice of 3 colors
- 2135 in your choice of upholstery colors
- GS-3000 Single, Stainless Steel, Glove Box Holder
- TR-20S 20-Quart Stainless Steel Waste Receptacle
- C-40B Premium, Padded, Side Chair in your choice of upholstery colors







WARNING: One or more of the products in these groupings can expose you to chemicals, including chromium, which is known to the State of California to cause cancer or reproductive toxicity.

Nurse Ready Room eliminates the hassle of multisourcing individual items. Ready Room offers a one stop shop that makes ordering, delivery and set-up easier than ever.

Perfect for school nurse's office or infirmary, School

3620-27 School Nurse Ready Room

3620-27-RR

(no model substitutions, your choice of laminates and upholstery colors)

- 3620-27 with Adjustable, Wedge Headrest in your choice upholstery colors
- 8248 Wall Cabinets in your choice of laminate colors
- 8048-99 Base Cabinets with desk in your choice of laminate colors, plus stainless steel sink and chrome faucet set
- 21335 in your choice of upholstery colors
- TR-20W 20-Quart, White, Medium Round Waste Receptacle
- GS-3000 Single, Stainless Steel, Glove Box Holder
- C-40B Premium, Padded, Side Chair in your choice of upholstery colors



3600-27 School Nurse Ready Room

3600-27-RR

(no model substitutions, your choice of laminates and upholstery colors)

- 3600-27 in your choice upholstery colors
- 8248 Wall Cabinets in your choice of laminate colors
- 8048 Base Cabinets in your choice of laminate colors
- 21335 in your choice of upholstery colors
- GS-3000 Single, Stainless Steel, Glove Box Holder
- TR-20W 20-Quart, Stainless Steel, Waste Receptacle
- C-40B Premium, Padded, Side Chair in your choice of upholstery colors



WARNING: One or more of the products in these groupings can expose you to chemicals, including chromium, which is known to the State of California to cause cancer or reproductive toxicity.

For more information go to www.P65Warnings.ca.gov.





Power up your exam room in no time with a complete exam room that's one of the most affordable in it's class. Clinton's Power Ready Room highlights a dependable power treatment table and our latest in upscale casework along with other essentials to complete the space —all at a sharp package price.

WARNING: One or more of the products in this grouping can expose you to chemicals, including chromium, which is known to the State of California to cause cancer or reproductive toxicity.

For more information go to www.P65Warnings.ca.gov.

81360 Power Ready Room

81360-RR

(No model substitutions. Select your choice of laminate, upholstery colors and fashion finishes.)

- 81360 in your choice upholstery colors
- 8348 Wall Cabinets in your choice of Fashion Finishes
- 8648 Base Cabinets in your choice of Fashion Finishes with stainless steel sink and chrome faucet set included
- 48P Postform Top in your choice of color
- 21335 in your choice of upholstery colors
- GS-3000 Single, Stainless Steel, Glove Box Holder
- TR-20W 20-Quart, Stainless Steel, Medium Round Waste Receptacle
- C-40B Premium, Padded, Side Chair in your choice of upholstery colors



Who doesn't like friendly animals? And better yet, who doesn't like the convenience of an entire pediatric exam room designed for you? Get some of the best young patient and parent pleasing Clinton Kids™ products all packaged at a price that is ready to go.



WARNING: One or more of the products in this grouping can expose you to chemicals, including chromium, which is known to the State of California to cause cancer or reproductive toxicity.

For more information go to www.P65Warnings.ca.gov.

7020 Zoo Bus, Pediatric Ready Room

7020-RR

(No model substitutions. Your choice of upholstery colors.)

- 7020 Fun Series Zoo Bus Treatment Table with Black upholstery
- 6120-BW Schoolhouse Base & Wall Cabinets with Slate Gray top and sides plus stainless steel sink and chrome faucet set
- 10-K Koala Pediatric Laminate Step Stool
- 21335 in your choice of upholstery colors
- GS-3022 Double, Slimline, Stainless Steel, Glove Box Holder
- C-40B Premium, Padded, Side Chair in your choice of upholstery colors

37

upholstery colors

RECOVERY COUCHES

Clinton Recovery Couches come in nearly as many styles and configurations as there are uses for comfortable, cost-effective couches. They're perfect for school nurse offices, outpatient surgery centers or anywhere temporary rest is needed for children or adults.

Recovery Couches feature:

- 7 versatile designs
- 2" firm foam padding (5 cm)
- Solid plywood, frame construction
- Easy clean laminate models, classic chrome or wood leg models
- Paper dispenser included with all models
- Premium, stain-resistant, woven, knit-backed vinyl upholstery
- 250 lbs. load capacity under normal use (113 kg)



Hardwood Leg Couch

- Solid plywood, frame construction for strength and durability
- Non-adjustable, wedge headrest
- Solid, natural finish, hardwood legs
- Paper dispenser included
- 250 lbs. load capacity under normal use (113 kg)

3620-24	length	width	height	
	72"	24"	18"	
	183 cm	61 cm	46 cm	
3620-27	27" width model (68.58 cm)			

WARNING: This product can expose you to chemicals, including diisononyl phthalate (DINP), which is known to the State of California to cause cancer.



RECOVERY COUCHES



3600-24	length	width	height
	72"	24"	18"
	183 cm	61 cm	46 cm
2 - 2 2 2 3			

3600-27

Chrome-Leg Couch

• Paper dispenser included

27" width model (68.58 cm)

WARNING: This product can expose you to chemicals, including chromium, which is known to the State of California to cause cancer and reproductive harm.

For more information go to www.P65Warnings.ca.gov.



WARNING: This product can expose you to chemicals, including diisononyl phthalate (DINP), which is known to the State of California to cause cancer.

For more information go to www.P65Warnings.ca.gov.

Upholstered Apron Couch with Double Drawer Storage

- Easy-clean, all laminate construction
- Adjustable, pillow wedge headrest
- Cabinet style base with flat panel laminate & steel drawers (available with optional 055 locks)
- Built-in paper dispenser
- 300 lbs. load capacity under normal use (136 kg)

3713-16	length	width	height	
	72"	27"	20"	
	183 cm	69 cm	51 cm	

3713-15 with flat foam adjustable headrest

3713-10 with non-adjustable pillow wedge



Built-in paper dispenser

WARNING: This product can expose you to chemicals, including chromium, which is known to the State of California to cause cancer or reproductive toxicity.

For more information go to www.P65Warnings.ca.gov.

Upholstered Apron Couch with Sliding Doors

- Easy-clean, all laminate construction
- Adjustable, pillow wedge headrest
- Cabinet style base with flat panel laminate & sliding doors (available with optional 055 locks)
- Built-in paper dispenser
- 300 lbs. load capacity under normal use (136 kg)

3770-16	length	width	height
	72"	27"	20"
	183 cm	69 cm	51 cm

3770-15 with flat foam adjustable headrest

3770-10 with non-adjustable pillow wedge





• For models 3600, 3610 & 3620



WARNING: This product can expose you to chemicals, including diisononyl phthalate (DINP), which is known to the State of California to cause cancer.

016





Ask about Clinton's entire line of products. Call for any of our product catalogs today.

- Medical Casework
- Power Tables
- Seating & Medical Accessories
- Phlebotomy Equipment
- Pediatric Equipment
- Physical Therapy Equipment

525 East Market St., York, PA 17403 800-441-9131 • 717-848-3519 Toll-Free Fax 866-522-1233 Fax 717-843-5871 www.clinton-ind.com