

### PHLEBOTOMY EQUIPMENT



### NUMERICAL INDEX

10-1
6006-U
6040-P9
6049-P9
6050-U6
6059-U 7
6069-U 7
631018
632019
6330-P19
6340-P19
634120
634221
635121
635221
636122
636223
681025
690041
6900-B 41
690141
690240
694042
695043
8711-A 44
8720-A 44
8805-A 45
8821-A 45
8921-A 45
8922-A 44
8923-A 44
8950-A 45
6600012
66000B14
6600213
66002B15
6601010
6601111
66011-P17
6602011
66029-P17
6602211

6022-P	17
6011-AC	26
6011-AQ	29
6011-SG	28
6060-P	16
6092	13
6092B	15
6099	13
6099-AC	27
6099-AQ	29
6099B	15
6099-SG	28
7001	36
7002	37
7020	30
7021	36
7022	38
7030	31
7031	37
7032	39
7100	34
7110	31
7114	31
7200	34
7202	35
7203	35
7231	
7235	32
7236	
7237	33





Clinton Industries has been among the leading suppliers of quality Phlebotomy Equipment for more than two decades.

Designed and built tough in the USA by Clinton Industries, Clinton blood drawing chairs, blood drawing stations, phlebotomy carts and accessories provide comfort and convenience for both the patient and attendant. Plus, only Clinton equipment has the exceptional quality and durability that has made us the choice of many phlebotomists and clinicians across the country and around the world.

Our offering of blood drawing equipment is one of the broadest in the industry and includes features and price points for every budget. And, Clinton backs up all its phlebotomy products with a five-year limited warranty—one of the best in the industry.

We invite you to examine our products and select your phlebotomy equipment from the one source that is committed to your needs.

Examine real quality — choose Clinton Industries.



### SC SERIES BLOOD DRAWING CHAIRS

Practical and affordable, the Clinton SC Series, Blood Drawing Chairs feature casual comfort, a minimal footprint and Clinton quality at some of the best price points in the industry.

#### Clinton SC Series Chairs feature:

- Contemporary styling
- Gray powder-coated frame finish
- Adjustable height and depth flip arm
- Flip arm positions in place when in use, then flips out of the way for easy exit
- Optional padded arms available
- 2" contoured, padded seat and backrest or one-piece, E-Z-clean plastic seat
- Height adjustable armrest
- Non-marking, nylon glides
- Chair-mounted options available (see page 21)
  300 lbs. load capacity under normal use (136 kg)

SC Series, Padded, Blood Drawing Chair with Padded Arms

- Contoured padded seat and backrest
- Straight padded flip arm and armrests
- See page 23 for chair-mounted options
- Option -665, ClintonClean<sup>™</sup> solid plastic arms available

6050-l	J			
seat	dimensions 17 <sup>1</sup> /2" x 18" 44 cm x 46 cm		it height 18" 46 cm	
overall	width 28" 71 cm	depth 25" 64 cm	height 32" 81 cm	
arms	arms	arms height range 6" 15 cm		

IMPORTANT NOTE: Clinton Blood Drawing Chairs are not engineered to restrain a fainting or falling occupant. The chair's occupant should NEVER be left unattended.





Armrests are adjusted by two star knobs



Adjustable depth flip-arm



All blood drawing products are non-returnable unless they are unused in unopened, original packaging.

### SC Series, Padded, Blood Drawing Chair with Padded Flip Arm and Drawer

- Contoured padded seat and backrest
- Padded flip arm and armrest
- ClintonClean<sup>™</sup> drawer top
- One-piece, all-plastic drawer
- See page 21 for chair-mounted options
- Option -665, ClintonClean™ solid plastic arms available

6059-U			
seat	dimensions 17 <sup>1</sup> /2" x 18" 44 cm x 46 cm		t height 18" 46 cm
overall	width 36"	depth 25"	height 32"
arms	91 cm arms I	64 cm height rang 6" 15 cm	81 cm ge

### SC Series, Extra-Wide, Padded, Blood Drawing Chair with Padded Flip Arms

- Contoured, padded seat and 2" padded backrest
- Dual, padded flip arms and armrests
- See page 21 for chair-mounted options
- Option -665, ClintonClean™ solid plastic arms available

6006-U			
seat	dimensions 30" x 18"	S	eat height 20"
seat	76 cm x 46 cm		51 cm
	width	depth	height
overall	43"	25"	34 <sup>1</sup> /2"
	109 cm	64 cm	88 cm
	arms	height ra	nge
arms	6"		
		15 cm	

### SC Series, Extra-Wide, Padded, Blood Drawing Chair with Padded Flip Arm and Drawer


- Contoured, padded seat and 2" padded backrest
- Padded flip arm and armrest
- ClintonClean<sup>™</sup> drawer top
- One-piece, all-plastic drawer
- See page 21 for chair-mounted options
- Option -665, ClintonClean™ solid plastic arms available

6069-l	J		
seat	dimensions 30" x 18"	sea	at height 20"
scat	76 cm x 46 cm		51 cm
-	width	depth	height
overall	51 <sup>1</sup> /2"	26 <sup>1</sup> /2"	34 <sup>1</sup> /2"
	131 cm	67 cm	88 cm
-	arms h	neight ran	ge
arms		6"	
	1	5.24 cm	







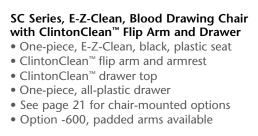


# SC Series, E-Z-Clean, Blood Drawing Chair with ClintonClean™ Arms

- One-piece, E-Z-Clean, black, plastic seat
   ClintonClean™ flip arm and armrests
   See page 21 for chair-mounted options
   Option -600, padded arms available

-	n	1			n	
D	U	4	w	_	Ρ	

6040-P			
	dimensions	9	seat height
seat	18" x 17"		20"
Jeur	46 cm x 43 cm		51 cm
	width	depth	height
overall	28"	25"	35"
	71 cm	64 cm	89 cm
	arms l	height ra	ange
arms		6"	
		15 cm	



### 6049-P

00 17 1				
	dimensions	se	at height	
seat	18" x 17"	21"		
seat	46 cm x 43 cm		53 cm	
	width	depth	height	
overall	39"	25"	35"	
	99 cm	64 cm	89 cm	
	arms	height ra	nge	
arms	6"			
	15 cm			



-600 Padded Arms option





All blood drawing products are non-returnable unless they are unused in unopened, original packaging.

### LAB-X SERIES, BLOOD DRAWING CHAIRS

Clinton's Lab X Series, Blood Drawing Chairs put patient comfort first. A thick, padded, contoured seat and arched backrest are supported by a stable, durable, steel, powder-coated frame. Height-adjustable arms make operation easy for clinician and comfortable for patient.

#### Lab X Series Chairs feature:

- 1<sup>1</sup>/4" square, heavy duty, all-welded, tubular steel, frame (3 cm)
- Adjustable height and depth flip arm
- Flip arm positions in place when in use, then flips out of the way for easy exit
- Optional ClintonClean™ Arms available
- Comfortable, 2" padding throughout (5 cm)
- Neutral Gray, powder-coated frame
- Height adjustable armrest
- Easy-clean, durable vinyl in a selection of colors
- Chair-mounted options available (see page 21)
- 400 lbs. load capacity under normal use (181.4 kg)

### Lab X Series, Blood Drawing Chair with Padded Arms

- Contoured padded seat and padded, arched backrest
- Padded flip arm and armrests
- See page 21 for chair-mounted options
- Option -665, ClintonClean<sup>™</sup> solid plastic arms

66010			
	dimens	ions	seat height
seat	17 <sup>1</sup> /2" x	: 18"	19"
scat	44 cm x 46 cm	16 cm	48 cm
	width	depth	height
overall	31"	26"	36"
	79 cm	66 cm	91 cm
	-	arms height	range
arms		6"	
		15 cm	

IMPORTANT NOTE: Clinton Blood Drawing Chairs are not engineered to restrain a fainting or falling occupant. The chair's occupant should NEVER be left unattended.





Armrests are adjusted by two star knobs



Adjustable depth flip-arm





-665 ClintonClean™ Arms option

All blood drawing products are non-returnable unless they are unused in unopened, original packaging.

### Lab X Series, Blood Drawing Chair with Padded Flip Arm and Drawer

- Contoured padded seat and padded, arched backrest
- Padded flip arm and armrest
- ClintonClean<sup>™</sup> drawer top
- One-piece, all-plastic drawer
- See page 21 for chair-mounted options
- Option -665, ClintonClean<sup>™</sup> solid plastic arms

66020			
seat	dimensions 17 <sup>1</sup> /2" x 18"		seat height 20"
seat	44.45 cm x	45.72 cm	50.8 cm
overall	width	depth	height
_	38" 97 cm	27" arms∯eight	36" : range <sup>91 cm</sup>
arms		6"	
		15 cm	

### Lab X Series, Extra-Tall, Blood Drawing Chair with Padded Arms

- Contoured padded seat and padded, arched backrest
- Padded flip arm and armrests
- Extra height reduces bending for phlebotomist
- See page 21 for chair-mounted options
- Option -665, ClintonClean<sup>™</sup> solid plastic arms

66011			
seat	dimensi 1 <i>7</i> <sup>1</sup> /2" x 44 cm x 4	18"	seat height 26" 66 cm
overall	width 31"	depth 27"	height 42 <sup>1</sup> /2"
	79 cm	69 cm	108 cm
	arms height range ns 6"		
arms			
		15 cm	

## Lab X Series, Extra-Tall, Blood Drawing Chair with Padded Flip Arm and Drawer

- Contoured padded seat and padded, arched backrest
- Padded flip arm and armrest
- ClintonClean<sup>™</sup> drawer top
- One-piece, all-plastic drawer
- Extra height reduces bending for phlebotomist
- See page 21 for chair-mounted options
- Option -665, ClintonClean<sup>™</sup> solid plastic arms

66022			
seat	dimension 17 <sup>1</sup> /2" x 18 44 cm x 46 c	3"	seat height 26" 66 cm
overall	width 38"	depth 27"	height 42 <sup>1</sup> /2"
	97 cm	69 cm	108 cm
arms	arm	ns height 6" 15 cm	range







### LAB-X SERIES, EXTRA-WIDE, BLOOD DRAWING CHAIRS

Clinton's Lab X Series, Extra-Wide, Blood Drawing Chairs feature thick padded surfaces supported by a durable steel frame. The additional width can accommodate a larger patient, or a parent and a child.

### Lab X Series, Extra-Wide Chairs feature:

- A full 35" wide seat to accommodate a larger patient or parent and child (89 cm)
- 11/4" square, heavy duty, all-welded, tubular steel frame (3 cm)
- Adjustable height and depth flip arm(s)
- Flip arm(s) positions in place when in use, then flips out of the way for easy exit
- Optional ClintonClean<sup>™</sup> arms available
- Comfortable 2" padding throughout (5 cm)
- Neutral Gray, powder-coated frame
- Easy-clean, durable vinyl in a selection of colors

- Lab X Series, Extra-Wide, Blood Drawing Chair with Padded Arms
- Padded seat and backrest
- Dual, padded flip arms and armrests
- See page 21 for chair-mounted options
- Option -665, ClintonClean™ solid plastic arms available

66000			
	dimens	ions	seat height
seat	35" x 18"		20"
Scac	89 cm x 4	16 cm	51 cm
	width	depth	height
overall	46"	26"	36"
	117 cm	66 cm	91 cm
	i	arms height	range
arms	6"		
	15 cm		

IMPORTANT NOTE: Clinton Blood Chairs are not engineered to restrain a fainting or falling occupant. The chair's occupant should NEVER be left unattended.

option



All blood drawing products are non-returnable unless they are unused in unopened, original packaging.

### Lab X Series, Extra-Wide, Blood Drawing Chair with Padded Flip Arm and Drawer

- Padded seat and backrest
- Padded flip arm and armrest
- ClintonClean<sup>™</sup> drawer top
- One-piece, all-plastic drawer
- See page 21 for chair-mounted options
- Option -665, ClintonClean™ solid plastic arms available

66002			
seat	dimensions 35" x 18"		seat height 20"
	89 cm x 4	16 cm	51 cm
	width	depth	height
overall	53"	26"	36"
	135 cm	66 cm	91 cm
		arms height	range
arms	6"		
		15 cm	

### Lab X Series, Extra-Wide & Extra-Tall, Blood Drawing Chair with Padded Arms

- Padded seat and backrest
- Dual, padded flip arms and armrests
- Extra height reduces bending for phlebotomist
- See page 21 for chair-mounted options
- Option -665, ClintonClean™ solid plastic arms available

66099			
seat	dimensions 35" x 18" 89 cm x 45.72 cm		seat height 26" 66 cm
overall	width 46"	depth 26"	height 42 <sup>1</sup> /2"
	117 cm	66 cm	108 cm
_	arms height range		
arms		6"	
		15 cm	

### Lab X Series, Extra-Wide & Extra-Tall, Blood Drawing Chair with Padded Flip Arm and Drawer

- Padded seat and backrest
- Padded flip arm and armrest
- ClintonClean<sup>™</sup> drawer top
- One-piece, all-plastic drawer
- Extra height reduces bending for phlebotomist
- See page 21 for chair-mounted options
- Option -665, ClintonClean™ solid plastic arms available

66092			
seat	35" x 1	dimensions 35" x 18" 89 cm x 45.72 cm	
overall	width 53"	depth 26"	height 42 <sup>1</sup> / <sub>2</sub> "
	135 cm	66 cm	108 cm
_	ć	arms height	range
arms		6"	
		15 cm	







### LAB-X SERIES, BARIATRIC, BLOOD DRAWING CHAIRS

Built tough enough to support 700 lbs. under normal use, the Clinton Lab X Series, Bariatric, Blood Drawing Chairs are in a class by themselves. Sturdy, steel construction is combined with thick foam padding to provide an extra measure of comfort and security for larger patients.

#### Lab X Bariatric Series Chairs feature:

- A full 35" wide seat (89 cm)
- 11/4" square, heavy duty, all-welded, tubular steel frame (3 cm)
- Extra steel center support
- Adjustable height and depth flip arm(s)
- Flip arm(s) positions in place when in use, then flips out of the way for easy exit
- Optional ClintonClean<sup>™</sup> arms available
- Comfortable 2" padding throughout (5 cm)
- Neutral Gray powder-coated frame
- Adjustable foot levelers
- Easy-clean, durable vinyl in a selection of colors

Chair-mounted options available (see page 23)700 lbs. combined load capacity under





Armrests are adjusted by two star knobs



### Lab X Series, Bariatric, Blood Drawing Chair with Padded Arms

- Padded seat and backrest
- Dual, padded flip arms and armrests
- See page 23 for chair-mounted options
- Option -665, ClintonClean<sup>™</sup> solid plastic arms available

66000B			
	dimensions		seat height
seat	35" x 21"		20"
scat	89 cm x 5	53 cm	51 cm
	width	depth	height
overall	46"	29"	36"
	117 cm	74 cm	91 cm
		arms height	range
arms	6"		
		15 cm	

IMPORTANT NOTE: Clinton Blood Chairs are not engineered to restrain a fainting or falling occupant. The chair's occupant should NEVER be left unattended.



All blood drawing products are non-returnable unless they are unused in unopened, original packaging.

### Lab X Series, Bariatric, Blood Drawing Chair with Padded Flip Arm and Drawer

- Padded seat and backrest
- Padded flip arm and armrest
- ClintonClean<sup>™</sup> drawer top
- One-piece, all-plastic drawer
- See page 23 for chair-mounted options
- Option -665, ClintonClean™ solid plastic arms available

66002B				
	dimensions		seat height	
seat	35" x 21"		20"	
seat	89 cm x 5	53 cm	51 cm	
	width	depth	height	
overall	53"	29"	36"	
	135 cm	74 cm	91 cm	
	arms height range			
arms	6"			
		15 cm		

### Lab X Series, Bariatric, Extra-Tall, Blood Drawing Chair with Padded Arms

- Padded seat and backrest
- Dual, padded flip arms and armrests
- Extra height reduces bending for phlebotomist
- See page 23 for chair-mounted options
- Option -665, ClintonClean™ solid plastic arms available

66099B				
seat	dimensions 35" x 21" 89 cm x 53 cm		seat height 26" 51 cm	
overall	width 46"	depth 29" 74 cm	height 42 <sup>1</sup> / <sub>2</sub> " 108 cm	
arms	arms height range 6" 15 cm			

### Lab X Series, Bariatric, Extra-Tall, Blood Drawing with Padded Flip Arm and Drawer

- Padded seat and backrest
- Padded flip arm and armrest
- ClintonClean<sup>™</sup> drawer top
- One-piece, all-plastic drawer
- Extra height reduces bending for phlebotomist
- See page 23 for chair-mounted options
- Option -665, ClintonClean™ solid plastic arms available

66092B			
seat	dimensions 35" x 21" 89 cm x 53 cm		seat height 26" 66 cm
overall	width 53"	depth 29"	height 42 <sup>1</sup> /2"
	135 cm	74 cm	108 cm
		arms height	t range
arms	6"		
		15 cm	







15

### STANDARD LAB SERIES, BLOOD DRAWING CHAIRS

The contemporary look of a Clinton E-Z-Clean seat is combined with our classic, ultra-durable, steel powder-coated frame to provide an even more affordable option when selecting blood drawing chairs.

#### Standard Lab Series Chairs feature:

- 11/4" square, heavy duty, all-welded, tubular steel, frame (3 cm)
- Adjustable height and depth flip arm
- Flip arm positions in place when in use, then flips out of the way for easy exit
- Optional padded arms available
- E-Z-Clean, one-piece, black, plastic seat
- Neutral Gray powder-coated frame
- Height adjustable armrest
- Chair-mounted options available (see page 23)
- 300 lbs. load capacity under normal use (136 kg)

### Standard Lab Series, Blood Drawing **Chair with ClintonClean™ Arms**

- E-Z-Clean, one-piece, black, plastic seat
   ClintonClean<sup>™</sup> flip arm and armrests
- See page 23 for chair-mounted options
- Option -665, ClintonClean<sup>™</sup> solid plastic arms available

66060-P		
seat	dimensions 18" x 17" 46 cm x 43 cm	seat height 20" 51 cm
overall	width 31" 79	depth 28" 71 cm
arms	arms heig 6'	ht range

IMPORTANT NOTE: Clinton Blood Drawing Chairs are not engineered to restrain a fainting or falling occupant. The chair's occupant should NEVER be left unattended.





Armrests are adjusted by two star knobs



Adjustable depth flip-arm





-600 Padded Arms option

All blood drawing products are non-returnable unless they are unused in unopened, original packaging.

### Standard Lab Series, Blood Drawing **Chair with ClintonClean™ Flip Arm** and Drawer

- E-Z-Clean, one-piece, black, plastic seat
- ClintonClean<sup>™</sup> flip arm and armrest
- ClintonClean<sup>™</sup> drawer top
- One-piece, all-plastic drawer
- See page 23 for chair-mounted options
- Option -665, ClintonClean™ solid plastic arms available

66029-P			
	dimensions	seat height	
seat	18" x 17"	20"	
Scat	46 cm x 43 cm	51cm	
	width	depth	
overall	40"	28"	
	102 cm	71 cm	
	arms height range		
arms	6"		
	15 cm		

#### Standard Lab Series, Extra-Tall, Blood Drawing **Chair with ClintonClean™ Arms**

- E-Z-Clean, one-piece, black, plastic seat
- ClintonClean<sup>™</sup> flip arm and armrests
- Extra height reduces bending for phlebotomist
- See page 23 for chair-mounted options
- Option -600, padded arms available

66011-P		
seat	dimensions 18" x 17" 46 cm x 43 cm	seat height 26" 66 cm
overall	width 31"	depth 28"
	79 cm	71 cm
	arms heig	ht range
arms	6"	
	15 cm	

### Standard Lab Series, Extra-Tall, Blood Drawing Chair with ClintonClean™ Flip Arm and Drawer

- E-Z-Clean, one-piece, black, plastic seat
- ClintonClean<sup>™</sup> flip arm
- ClintonClean<sup>™</sup> drawer top
- One-piece, all-plastic drawer
- Extra height reduces bending for phlebotomist
- See page 23 for chair-mounted options
- Option -600, padded arms available

66022-P			
	dimensions 18" x 17"	seat height 26"	
seat	45.72 cm x 43.18 cm	66 cm	
overall	width	depth	
	40"	28"	
	101.6 cm	71.12 cm	
	arms heigl	ht range	
arms	6"		
	15.24 cm		







17

### H SERIES, BLOOD DRAWING CHAIRS

Clinton puts stable, hydraulic lift right where it is needed in the H Series Blood Drawing Chairs. A thick foam padded seat and backrest helps keep the patient comfortable, while the clinician positions the patient by using the chair's large, convenient foot pedal. The chair rotates freely and then can be placed snugly into position when the foot pedal is raised. Pump action on the pedal raises the chair to desired height level.

#### H Series, Blood Drawing Chairs feature:

- 1<sup>1</sup>/4" square, heavy duty, all-welded, tubular steel, neutral gray, powder-coated seat frame (3.18 cm)
- Polished chrome base with black bumper
- Comfortable footrest
- Large pump-action foot pedal with snug-lock rotation
- Adjustable height and depth flip arm
- Flip arm positions in place when in use, then flips out of the way for easy exit
- Optional ClintonClean™ or padded arms available
- Height adjustable armrest
- Thick padded seat and padded, arched backrest, or E-Z-Clean, one-piece, black, plastic seat
- Easy-clean, durable vinyl in a selection of colors
- Chair-mounted options available (see page 23)
- 300 lbs. load capacity under normal use (136 kg)





Armrests are adjusted by two star knobs



#### H Series, Padded, Blood Drawing Chair with Padded Arms

- Padded seat and backrest
- Padded flip arm and armrests
- See page 23 for chair-mounted options
- Option -665, ClintonClean™ solid plastic arms available

6310			
seat	dimensions 21" x 19 <sup>1</sup> / <sub>2</sub> "	seat height range 20 <sup>1</sup> / <sub>4</sub> "–27 <sup>1</sup> / <sub>2</sub> ""	
	53 cm x 50 cm	51 cm – 70 cm	
overall	width	depth	
	303/4"	30"	
	78 cm	76 cm	
	arms height range		
arms	8"		
	20 cm		

IMPORTANT NOTE: Clinton Blood Chairs are not engineered to restrain a fainting or falling occupant. The chair's occupant should NEVER be left unattended.



All blood drawing products are non-returnable unless they are unused in unopened, original packaging.

### H Series, Padded, Blood Drawing Chair with Padded Flip Arm and Drawer

- Padded seat and backrest
- Padded flip arm and armrest
- ClintonClean<sup>™</sup> drawer top
- One-piece, all-plastic drawer
- See page 23 for chair-mounted options
- Option -665, ClintonClean™ solid plastic arms available

6320		
seat	dimensions 21" x 19 <sup>1</sup> /2"	seat height range 201/4"-271/2"
seat	53 cm x 50 cm	51 cm – 70 cm depth
overall	width	depth
	38"	30"
	97 cm 76 cm	
	arms height range	
arms	8"	
	20 cm	

#### H Series, E-Z-Clean, Blood Drawing Chair with ClintonClean<sup>™</sup> Arms

- E-Z-Clean, one-piece, black, plastic seat
- ClintonClean<sup>™</sup> flip arm and armrests
- See page 23 for chair-mounted options
- Option -600, padded arms available

6330-P			
seat	dimensions 18" x 17"	seat height range 201/4"-271/2"	
seat	46 cm x 43 cm	51 cm – 70 cm	
	width	depth	
overall	303/4"	30"	
	78 cm	76 cm	
	arms height range		
arms	8"		
	18 cm		

#### H Series, E-Z-Clean, Blood Drawing Chair with ClintonClean™ Flip Arm and Drawer

- E-Z-Clean, one-piece, black, plastic seat
- ClintonClean<sup>™</sup> flip arm and armrest
- ClintonClean<sup>™</sup> drawer top
- One-piece, all-plastic drawer
- See page 23 for chair-mounted options
- Option -600, padded arms available

6340-P		
seat	dimensions 18" x 17" 46 cm x 43 cm	seat height range 20 <sup>1</sup> /4"–27 <sup>1</sup> /2" 51 cm – 70 cm
overall	width 38" 97 cm	depth 30" 76 cm
arms	arms height range 8" 18 cm	







-600 Padded Arms option

19

6330-P



### POWER SERIES, BLOOD DRAWING CHAIRS

Clinton Power Series, Blood Drawing Chairs are the top of the Clinton Line. Great looks, smooth electric height adjustment and the classic comfort of Clinton padded surfaces make the Clinton Power Series some of the best power chairs in their class.

### Power Series, Blood Drawing Chairs feature:

- 1<sup>1</sup>/4" square, heavy duty, all-welded, tubular steel, neutral gray, powder-coated frame (3 cm)
- Contemporary, brushed aluminum, motor casing
- Power supplies and motors meet UL 60601-1 and CAN/ CSA C22.2 601.1
- Hands-free, foot pedal controller
- Adjustable height and depth flip arm
- Flip arm(s) positions in place when in use, then flips out of the way for easy exit
- Optional ClintonClean<sup>™</sup> arms available
- Height adjustable armrest
- Easy-clean, durable vinyl in a selection of colors
- Chair-mounted options available (see page 23)
- 375 lbs. load capacity under normal use (170 kg)





Armrests are adjusted by two star knobs



Adjustable depth flip-arm

### Power Series, Blood Drawing Chair with Padded Arms

- Padded seat and backrest
- Padded flip arm and armrests
- See page 23 for chair-mounted options
- Option -665, ClintonClean™ solid plastic arms available

6341			
	dimensions 21" x 18"	seat height range 21 <sup>1</sup> /2"–29 <sup>1</sup> /2"	
seat	53 cm x 46 cm	55 cm – 75 cm	
	width	depth	
overall	32"	30"	
	81 cm 76 cm		
	arms height range		
arms	8"		
	20 cm		

IMPORTANT NOTE: Clinton Blood Drawing Chairs are not engineered to restrain a fainting or falling occupant. The chair's occupant should NEVER be left unattended.



All blood drawing products are non-returnable unless they are unused in unopened, original packaging.

-665 ClintonClean™ Arms

### Power Series, Blood Drawing Chair with Padded Flip Arm and Drawer

- Padded seat and backrest
- Padded flip arm and armrest
- ClintonClean<sup>™</sup> drawer top
- One-piece, all-plastic drawer
- See page 23 for chair-mounted options
- Option -665, ClintonClean™ solid plastic arms available

6342			
seat	dimensions 21" x 18"	seat height range 21 <sup>1</sup> /2"–29 <sup>1</sup> /2"	
seat	53 cm x 46 cm	55 cm – 75 cm	
overall	width	depth	
	383/4"	30"	
	98 cm 76 cm		
	arms height range		
arms	8"		
	20 cm		

### Power Series, Extra-Wide, Blood Drawing Chair with Padded Arms

- Padded seat and backrest
- Dual, padded flip arms and armrests
- See page 23 for chair-mounted options
- Option -665, ClintonClean™ solid plastic arms available

6351			
	dimensions 30" x 18"	seat height range 21 <sup>1</sup> /2"-29 <sup>1</sup> /2"	
seat	76 cm x 46 cm	55 cm – 75 cm	
overall	width	depth	
	40"	30"	
	102 cm	76 cm	
	arms hei	ght range	
arms	8"		
	20	) cm	

### Power Series, Extra-Wide, Blood Drawing Chair with Padded Flip Arm and Drawer

- Padded seat and backrest
- Padded flip arm and armrest
- ClintonClean<sup>™</sup> drawer top
- One-piece, all-plastic drawer
- See page 23 for chair-mounted options
- Option -665, ClintonClean™ solid plastic arms available

6352		
	dimensions 30" x 18"	seat height range 21 <sup>1</sup> /2"–29 <sup>1</sup> /2"
seat	76 cm x 46 cm	55 cm – 75 cm
overall	width	depth
	48"	30"
	122 cm	76 cm
	arms hei	ght range
arms	8"	
	20 cm	





### POWER SERIES, BARIATRIC, BLOOD DRAWING CHAIRS

Clinton does the heavy lifting by putting bariatric patients in comfortable range of the phlebotomist.

Clinton Power Series, Bariatric, Blood Drawing

Chairs feature two powerful motors that

combined have the power to lift up to 850 pounds. The travel is smooth and the chair is

comfortable with an extra-wide, padded seat and padded backrest.

### Power Series, Bariatric Blood Drawing Chairs feature:

- 1<sup>1</sup>/4" square, heavy duty, all-welded, tubular steel, neutral gray, powder-coated frame (3.18 cm)
- Contemporary, brushed aluminum, motor casings
- Power supplies and motors meet UL 60601-1 and CAN/CSA C22.2 601.1
- Hands-free, foot pedal controller
- Adjustable height and depth flip arm(s)
- Flip arm(s) positions in place when in use, then flips out of the way for easy exit
- Optional ClintonClean<sup>™</sup> arms available
- Easy-clean, durable vinyl in a selection of colors
- Chair-mounted options available (see page 23)
- 850 lbs. combined load capacity under normal use (386 kg)

IMPORTANT NOTE: Clinton Blood Drawing Chairs are not engineered to restrain a fainting or falling occupant. The chair's occupant should NEVER be left unattended.



### Power Series, Bariatric, Blood Drawing Chair with Padded Arms

- Padded seat and backrest
- Dual, padded flip arms and armrests
- See page 23 for chair-mounted options
- Option -665, ClintonClean<sup>™</sup> solid plastic arms available

6361			
seat	dimensions 35" x 20" 89 cm x 51 cm	seat height range 21 <sup>1</sup> /2"–29 <sup>1</sup> /2" 55 cm – 75 cm	
overall	width 45"	depth 32" 81 cm	
arms	arms height range 8" 20 cm		



### All blood drawing products are non-returnable unless they are unused in unopened, original packaging.

### Power Series, Bariatric, Blood Drawing Chair with Padded Flip Arm and Drawer

- Padded seat and backrest
- Padded flip arm and armrest
- ClintonClean<sup>™</sup> drawer top
- One-piece, all-plastic drawer
- See page 23 for chair-mounted options
- Option -665, ClintonClean™ solid plastic arms available

6362		
seat	dimensions 35" x 20" 89 cm x 51 cm	seat height range 21 <sup>1</sup> /2"–29 <sup>1</sup> /2" 55 cm – 75 cm
overall	width 52" 132 cm	depth 32" 81 cm
		abt sooms



-665 Option, ClintonClean™ solid plastic arms





Optimal height and the correct position of the patient are easy with Clinton's Recliner Series, Blood Drawing Chair. This chair features a height travel range of eight inches, as well as reclining positions for upper body and legs to accommodate different procedures.

The Recliner Series, Blood Drawing Chair features:

- Smooth, fully electric reclining and height adjustment
- Self leveling arms and synchronized footrest that move with chair's seat and backrest
- Keeps patients comfortable and may better accommodate patients who may faint during a procedure
- Power supplies and motors meet UL 60601-1 and CAN/ CSA C22.2 601.1
- Hand controller
- All-welded, steel, neutral gray, powder-coated frame
- Heavy duty, all-welded, steel frame
- Padded seat, backrest, armrests and footrest
- Armrests flip up out of the way for easy entry and exit
- Adjustable foot levelers

### Recliner Series, Hi-Lo Blood Drawing Chair

6810				
	width 20 <sup>1</sup> /2"	dep 1 <i>7</i>		height range 22"–30"
seat	52 cm	43 c	m 50	6 cm – 76 cm
back	width 20"	heig 32		angle 25°– 75°
	51 cm	81 c	m	
	width	dep		angle
footrest	19 <sup>1</sup> /2"	14	"	5°– 90°
	50 cm	36 c	m	
overall	width 35"	height 50"	length retracted 35"	length extended 66"

width between armrests 21" 53 cm

89 cm 127 cm

IMPORTANT NOTE: Clinton Blood Drawing Chairs are not engineered to restrain a fainting or falling occupant. The chair's occupant should NEVER be left unattended.




All blood drawing products are non-returnable unless they are unused in unopened, original packaging.

### PEDEATRIC BLOOD DRAWING CHAIRS

Colorful and amusing, these Clinton Kids<sup>™</sup> pediatric chairs provide children with a whimsical distraction before and during the procedure. Plus, their extra height places the patient at an optimal height for the clinician.

### Pediatric Series, Blood Drawing Chairs feature:

- Custom high pressure, Clinton Kids™, laminate flip arm and armrest
- Easy-clean laminate arm surfaces with black, T-molded edges
- Graphics are embedded in the laminate and are not affected by cleaning with standard disinfectants
- ClintonClean<sup>™</sup> elbow rest
- Adjustable height and depth flip arm
- Flip arm(s) positions in place when in use, then flips out of the way for easy exit
- Height adjustable armrest
- Padded, contoured seat
- Thick, padded backrest
- Extra height reduces bending for phlebotomist
- Special color frame
- Special pediatric color vinyl upholstery on seat and back
- Adjustable foot levelers
- Chairs are engineered for use by adults or children
- 400 lbs. load capacity under normal use (181.43 kg)





### Pediatric Series/Arctic Circle, Blood Drawing Chair

- Custom laminate, Arctic Circle flip arm and right armrest
- Arctic White frame
- North Wind Blue vinyl upholstery

66011-4	AC		
seat	dimensi 17 <sup>1</sup> /2" x 44 cm x 4	18"	seat height 26" 66 cm
overall	width 31"	depth 27"	height 42 <sup>1</sup> /2"
	79 cm	69 cm irms height	108 cm
arms		6" 15 cm	3

IMPORTANT NOTE: Clinton Blood Drawing Chairs are not engineered to restrain a fainting or falling occupant. The chair's occupant, especially children, should NEVER be left unattended.





27

- Pediatric Series/Spring Garden,
  Blood Drawing Chair

  Custom laminate, Spring Garden flip arm and right armrest
- Spring Green frame
- Garden Green vinyl upholstery

66011-	SG		
seat	dimensions 17 <sup>1</sup> /2" x 18" 44 cm x 46 cm	seat height 26" 66 cm	
overall	width 31" 79 cm	depth 27" 69 cm	height 42 <sup>1</sup> /2" 108 cm
arms	arms height range 6" 15 cm		

### Left Arm





66011-SG



# Pediatric Series/Spring Garden, Extra-Wide, Blood Drawing Chair • Custom laminate, Spring Garden flip arms

- Spring Green frame
  Garden Green vinyl upholstery
  Extra width accommodates a parent and child

### 66099-SG

seat	dimensions 35" x 18" 89 cm x 45.72 cm		seat height 26" 66 cm
overall	width 46" 117 cm	depth 26" 66 cm	height 42 <sup>1</sup> /2" 108 cm
arms	arms height range 6" 15 cm		




- Pediatric Series/Aquarium,
  Blood Drawing Chair

  Custom laminate, Aquarium flip arm and right armrest
- Tropical Blue frame Sea Mist vinyl upholstery

66011-	AQ		
seat	dimensi 17 <sup>1</sup> /2" x 44 cm x 4	18"	seat height 26" 66 cm
overall	width 31"	depth 27"	height 42 <sup>1</sup> / <sub>2</sub> "
	79 cm	69 cm	108 cm
	â	rms height	range
arms		6"	
		15 cm	

Left Arm





# Pediatric Series/Aquarium, Extra-Wide, Blood Drawing Chair Custom laminate, Aquarium flip arms Tropical Blue frame

- Sea Mist vinyl upholstery
- Extra width accommodates a parent and child

### 66099-AQ

	-		
seat	dimensions 35" x 18" 89 cm x 45.72 cm		seat height 26" 66 cm
	07 CH X 13	.72 (111	OU CITI
	width	depth	height
overall	46"	26"	<b>42</b> <sup>1</sup> /2"
	117 cm	66 cm	108 cm
		range	
arms		6"	
		15 cm	



29

66099-AQ

### PEDIATRIC, INFANT SERIES, BLOOD DRAWING STATIONS

There is nothing like a big yellow zoo bus filled with animal friends, or a friendly fire truck "manned" by smiling Dalmatians to reduce anxiety, or simply choose an economical panel leg model designed especially for small patients. Whatever your choice, Clinton Pediatric Blood Drawing Stations are practical, because they look great and can accommodate both infants and small children.

### Pediatric/Infant Series, Blood Drawing Vehicle Stations feature:

- Padded flip arm and armrests
- Padded seat and padded backrest
- Padded top for infants
- Two storage compartments, one on the side and one on the back end
- Paper dispenser for table paper use on the padded surface with infants
- No-peel graphics embedded into high pressure custom laminate on both sides
- Levelers under each wheel
- Large storage capacity
- 200 lbs. load capacity under normal use (90.71 kg)
- Optional coordinating step stool available

## Pediatric/Infant Series, Panewl Leg Blood Drawing Stations feature:

- Easy-clean padded tops
- Durable laminate panel construction
- Nylon glides on all models
- 200 lbs. load capacity under normal use (91 kg)

IMPORTANT NOTE: Clinton Blood Drawing Stations are not engineered to restrain a fainting or falling occupant. Children and infants should NEVER be left unattended on or around the station.

### Pediatric Series, Zoo Bus, Blood Drawing Station

67020		
seat	width 17"	depth 14"
	43 cm	36 cm
flat top section	width 42" 107 cm	depth 25" 64 cm
overall	length 63" 160 cm	width 30" 76 cm

### **Optional Koala Step Stool**

- Graphics on both long sides
- Skid-resistant tread on top

10-K			
	width 20"	depth 16"	height 7"
	51 cm	41 cm	18 cm



### Pediatric Series, Engine K-9, Blood Drawing Station

67030		
seat	width 17"	depth 14"
	43 cm width	36 cm depth
flat top section	<b>42</b> " 107 cm	25" 64 cm
overall	length 63" 160 cm	width 30" 76 cm



### Panel Leg, Infant Blood Drawing Station

- All laminate construction
- Top rimmed on 3 sides for safety
- Easy-clean, center pad

67110			
	width	length	height
overall	25"	43"	391/2"
Overall	64 cm	109 cm	100 cm
top	width 25"		length 43"
	64 cm		109 cm



### Panel Leg, Infant Blood Drawing Station with Shelf

- All laminate construction
- Top rimmed on 3 sides for safety
- Easy-clean, center pad

67114			
overall	width 25" 64 cm	length 43" 109 cm	height 39 <sup>1</sup> /2" 100 cm
top	width 25" 64 cm		length 43" 109 cm



### PEDIATRIC SERIES, PHLEBOTOMY CARTS

Clinton rolls out the color with exclusive phlebotomy carts that feature Clinton Kids™ graphics that amuse children and adults alike. They have convenient storage space, ABS molded tops and large, easy-roll casters that make them perfect for moving from patient to patient and floor to floor.

### Pediatric Series, Phlebotomy Carts feature:

- Clinton Kids™ graphics embedded in laminate will not tear or peel
- Lockable door with soft-close hinges
- Two, 3.5" x 11" x 16.5" removable plastic storage trays on easy-slide tracks (9 cm x 28 cm x 42 cm)
- Easy-clean, vacuum-formed, gray, ABS, plastic top with textured finish and raised rim on all sides
- Easy grip, ClintonClean<sup>™</sup>, solid plastic handle
- Pneumatic height adjustment
- Stable, powder coated, 5-leg, aluminum base
- Smooth rolling, 3" ballbearing casters (8 cm)
- Optional glove box holder available

### Pediatric/Space Place, Phlebotomy Cart

• International Red, powder-coated base with end bumpers

67235			
top	width 20" 51 cm		depth 20 <sup>3</sup> /4" 53 cm
cabinet	width 13 <sup>1</sup> /4" 34 cm	depth 18" 46 cm	height 10 <sup>1</sup> /2" 27 cm
base diameter		24" 61 cm	
height range	8	33" – 43" 4 cm – 109 cm	







channels



Two plastic bins slide on plastic Optional glove box holder mounts to back (Order Single White Steel Glove Box Holder GW-2000)



### Pediatric/Cool Pals, Phlebotomy Cart

• Capital Blue, powder-coated base with end bumpers

67231			
top	width 20" 51 cm		depth 20 <sup>3</sup> /4" 53 cm
cabinet	width 13 <sup>1</sup> /4" 34 cm	depth 18" 46 cm	height 10 <sup>1</sup> /2" 27 cm
base diameter		24" 61 cm	
height range	84	33" – 43" 4 cm – 109 cm	

### Pediatric/Alley Cats & Dogs, Phlebotomy Cart

• International Red, powder-coated base with end bumpers

67237				
top	width 20" 51 cm		depth 20 <sup>3</sup> /4" 53 cm	
cabinet	width	depth	height	
	13 <sup>1</sup> / <sub>4</sub> "	18"	10 <sup>1</sup> /2"	
	34 cm	46 cm	27 cm	
base	24"			
diameter	61 cm			
height	33" – 43"			
range	84 cm – 109 cm			

### Pediatric/Ocean Commotion, Phlebotomy Cart

• Capital Blue, powder-coated base with end bumpers

67236				
	width			
top	20"		20 <sup>3</sup> / <sub>4</sub> " 53 cm	
	51 cm	51 cm		
	width	depth	height	
cabinet	13 <sup>1</sup> /4"	18"	10 <sup>1</sup> /2"	
	34 cm	46 cm	27 cm	
base		24"		
diameter	61 cm			
height		33" – 43"		
range	84	84 cm – 109 cm		



### PHLEBOTOMY CARTS

Easy to handle and maneuver in tight spaces with ample space for supplies and equipment, Clinton's phlebotomy carts are the right fit for busy nurses and phlebotomists.

### 5-Leg, Phlebotomy Carts feature:

- Gray laminate cabinet construction
- Easy-clean, vacuum-formed, gray, ABS, plastic top with textured finish and raised rim on all sides
- Lockable door with soft-close hinges
- Removable plastic storage tray(s) on easy slide tracks
- Easy grip ClintonClean<sup>™</sup>, solid plastic handle
- Pneumatic height adjustment
- Stable, 5-leg, aluminum base
- Smooth rolling, 3" ball bearing casters (8 cm)
- Optional glove box holder available



Optional glove box holder mounts to back (Order Single White Steel Glove Box Holder GW-2000)



One or two plastic bins slide on plastic channels

### One-Bin Phlebotomy Cart

67100				
top	width 20" 51 cm		depth 20 <sup>3</sup> /4" 53 cm	
cabinet	width	depth	height	
	13 <sup>1</sup> /4"	17 <sup>1</sup> /4"	7 <sup>3</sup> /4"	
	34 cm	44 cm	20 cm	
base	<b>24"</b>			
diameter	61 cm			
height	33" – 43"			
range	84 cm – 109 cm			

### **Two-Bin Phlebotomy Cart**

67200				
top			depth 20 <sup>3</sup> /4" 53 cm	
cabinet	width	depth	height	
	13 <sup>1</sup> /4"	18"	10 <sup>1</sup> /2"	
	34 cm	46 cm	27 cm	
base	<b>24"</b>			
diameter	61 cm			
height	33" – 43"			
range	84 cm – 109 cm			



### H-Base, Phlebotomy Carts feature:

- Gray laminate cabinet construction
- Easy-clean, vacuum-formed, gray, ABS, plastic top with textured finish and raised rim on all sides
- Lockable door with soft-close hinges
- Removable plastic storage tray(s) on easy-slide tracks
- Easy grip ClintonClean<sup>™</sup>, solid plastic handle
- Pneumatic height adjustment
- H-leg, powder-coated steel base
- Smooth rolling, 3" ballbearing casters (8 cm)
- Optional glove box holder available

### Small, H-Base, Pneumatic, Two-Bin Phlebotomy Cart

67202			
top	width 20" 50.8 cm		depth 20 <sup>1</sup> /2" 52 cm
cabinet	width	depth	height
	13 <sup>1</sup> /4"	18"	10 <sup>1</sup> /2"
	33.65 cm	45.72 cm	26.67 cm
height	29" – 42 <sup>3</sup> /4"		
range	73.66 cm – 108.58 cm		

Two plastic bins slide on plastic channels





1" powder-coated, steel tubing handle

(Tray on top and supplies shown not included)

### Large, H-Base, Pneumatic, Four-Bin Phlebotomy Cart

67203				
top	width 20" 51 cm		depth 20 <sup>1</sup> /2" 52 cm	
cabinet	width 13 <sup>1</sup> /4" 34 cm	depth 17 <sup>3</sup> /4" 45 cm	height 19 <sup>1</sup> /2" 50 cm	
height range	29" – 42 <sup>3</sup> /4" 74 cm – 109 cm			





Four plastic bins slide on plastic channels

(Tray on top and supplies shown not included)

### STORE & GO CARTS

### 67001 Store & Go Cart

- ClintonClean<sup>™</sup> solid plastic top with adjustable tray brackets
- Easy-grip, ClintonClean<sup>™</sup> solid plastic handle
- One, storage tray with two, plastic, storage bins
- Stable, 5-leg, chrome base
- Knob, height adjustable, chrome post
- White, powder-coated steel, glove box holder
- Universal attachment rail
- 3" dual-wheel, hooded casters
- Fast, easy assembly with basic tools



Integrated handle and adjustable tray brackets

### 6702 | Store & Go Cart

- ClintonClean<sup>™</sup> solid plastic top with adjustable tray brackets
- Easy-grip, ClintonClean<sup>™</sup> solid plastic handle
- Two, mid-height storage compartments featuring: one, storage tray with two, plastic, storage bins and a drop-in, large, plastic bin
- Stable, 5-leg, chrome base
- Knob, height adjustable, chrome post
- White, powder-coated steel, glove box holder
- Universal attachment rail
- 3" dual-wheel, hooded casters
- Fast, easy assembly with basic tools



Integrated handle and adjustable tray brackets

36





Tray pictured on top and all supplies shown not included, and not sold by Clinton.

Top: 20.5" x 16"

Top brackets can accommodate trays from 16" x 15" up to 17.75" x 12" Small Bin Holders: 7.5" x 5" on each side of the post

Small Plastic Bins (2): 6.75" x 3.5"

Base: 5-leg, 22.5" diameter Height Range: 26.5" x 37.25"





Tray pictured on top and all supplies shown not included, and not sold by Clinton.

#### 67021

Top brackets can accommodate trays from 16" x 15" up to 17.75" x 12"

Small Bin Holders: 7.5" x 5" on each side of the post

Small Plastic Bins (2): 6.75" x 3.5"

Medium Bin holder 10" x 7.25"

Medium plastic bin: 9.75" x 7.125"

Base: 5-leg, 22.5" diameter

Height Range: 26.5" x 37.25"

### 67002 Store & Go Cart

- Easy-clean, moulded plastic, rimmed top with convenient plastic storage drawer
- Easy-grip, ClintonClean<sup>™</sup> solid plastic handle
- Two, mid-height, storage compartments featuring: one, storage tray with two, plastic, storage bins and a drop-in, large, plastic bin
- Large, stable, 5-leg, chrome base
- Pneumatic, height adjustable cylinder
- White, powder-coated, steel, glove box holder
- Universal attachment rail
- 4" dual-wheel, hooded casters
- Fast, easy assembly with basic tools



ClintonClean<sup>™</sup> handle, and Easy-clean, plastic drawer

### 6703 | Store & Go Cart

- ClintonClean<sup>™</sup> solid plastic top with adjustable tray brackets
- Easy-grip, ClintonClean<sup>™</sup> solid plastic handle
- Two, mid-height storage compartments featuring: one, storage tray with two, plastic, storage bins, a large, tray section with a large, plastic bin and a lockable\* storage bin
- Large, stable, 5-leg, chrome base
- Pneumatic, height adjustable cylinder
- White, powder-coated, steel, glove box holder
- Universal attachment rail
- 4" dual-wheel, hooded casters
- Fast, easy assembly with basic tools



adjustable tray brackets



Tray pictured on top and all supplies shown not included, and not sold by Clinton.

### 67002

Top: 20.75" x 20" / Including Handle: 24" x 20" Small Bin Holders: 7.5" x 5" on each side of the post

Small Plastic Bins (2): 6.75" x 3.5" Medium Bin Holder 10" x 7.25" Medium Plastic Bin: 9.75" x 7.125" Plastic Drawer: 17.25" x 7" Base: 5-leg, 26.5" diameter Height Range: 31.75" x 42"





37

Tray pictured on top and all supplies shown not included, and not sold by Clinton.

### 67031

Top: 20.5" x 16"

Top brackets can accommodate trays from 16" x 15" up to 17.75" x 12"

Small Bin Holders: 8.75" x 4" on each side of the post

Small Plastic Bins (2): 6.75" x 3.5" Large Bin Tray 18.75" x 10.75" Large Plastic Bin: 15.5" x 9.75" Lockable Bin: 15.5" x 9.75"

Base: 5-leg, 26.5" diameter Height Range: 31.125" x 41.375"

All blood drawing products are non-returnable, unless they are unused in unopened, original packaging.

All blood drawing products are non-returnable, unless they are unused in unopened, original packaging.



### 67022 Store & Go Cart

- Easy-clean, moulded plastic, rimmed top with convenient plastic storage drawer
- Easy-grip, ClintonClean™ solid plastic handle
- Two, mid-height storage compartments featuring: one, storage tray with two, plastic, storage bins, a large, tray section with a large, plastic bin and a lockable\* storage bin
- Large, stable, 5-leg, chrome base
- Pneumatic, height adjustable cylinder
- White, powder-coated steel, glove box holder
- Universal attachment rail
- 4" dual-wheel, hooded casters
- Fast, easy assembly with basic tools



ClintonClean<sup>™</sup> handle



Plastic drawer



Lockable storage bin







Tray pictured on top and all supplies shown not included, and not sold by Clinton.

### 67022

Top: 20.75" x 20" / Including Handle: 24" x 20" Small Bin Holders: 8.75" x 4" on each side of the post

Small Plastic Bins (2): 6.75" x 3.5" Large Bin Tray 18.75" x 10.75" Large Plastic Bin: 15.5" x 9.75" Lockable Bin: 15.5" x 9.75" Plastic Drawer: 17.25" x 7" Base: 5-leg, 26.5" diameter

Height Range: 31.75" x 42"

### 67032 Slimline Store & Go Cart

- ClintonClean<sup>™</sup> solid plastic top with adjustable tray brackets
- Easy-grip, ClintonClean<sup>™</sup> solid plastic handle
- Three, storage shelves
- Three, convenient, plastic drawers
- Large, locking storage compartment
- Stable, 4-caster, ClintonClean™ solid plastic base
- Top raises with a spring-loaded plunger, height adjustment
- Double, white, powder-coated steel, glove box holder
- 4" dual-wheel, hooded casters
- Fast, easy assembly with basic tools



Integrated handle with adjustable tray brackets



Three, easy-clean, plastic drawers



Lockable storage compartment with plastic bin



Tray pictured on top and all supplies shown not included, and not sold by Clinton.



Spring-loaded, plunger, height adjustment with 8 settings up to 43"

#### 67032

Top: 20.5" x 16"

Top brackets can accommodate trays from 16" x 15" up to 17.75" x 12"

Top of Cart: 18" x 8.5"

Storage Shelves (3): 11" x

Storage Shelves (3): 11" x 3.75" Plastic Drawer (3): 17.25" x 7"

Lockable Storage Compartment: 15" x 8.25"

Plastic Storage Bin Inside Lockable Storge Compartment: 10.5" x 6"

Base: 22.5" x 14"

Height Range: (5 settings) 36", 37.5", 39", 40.5" & 42"

### PHLEBOTOMY STANDS & WORK STATIONS

Phlebotomy stands and work stations are a quick, easy and economical way to keep frequently used supplies at your fingertips.

Stable base allow for easy positioning for work or for moving out of the way when not in use.

### Phlebotomy Stands & Work Stations feature:

- Cleanable work surfaces
- Adjustable heights
- Durable construction



### Two-Bin, Mobile, Phlebotomy Stand

- ClintonClean<sup>™</sup> solid plastic top
- Chrome plated steel pole with knob-lock adjustment
- 5-leg, cast aluminum base with bumper guards
- 2" dual wheel, soft roll casters
- Two easy to remove drop-in bins/11" L x  $8^{1}/_{4}$ " W x  $3^{1}/_{2}$ " D

(28 cm L x 21 cm W x 9 cm D)

6902		
top	width 13 <sup>1</sup> /2" 34 cm	depth 21" 53 cm
base diameter	23 58.42	•
height range	<b>30" – 38"</b> 76 cm – 97cm	

(Supplies shown not included)



### One-Bin, Mobile, Phlebotomy Stand

- ClintonClean<sup>™</sup> solid plastic top
- Chrome plated, steel pole with knob-lock adjustment
- 4-leg, epoxy-coated stand with bumper guards
- 2" rubber wheel, ball bearing casters
- One easy to remove drop-in bin/16<sup>1</sup>/<sub>2</sub>" L x 11" W x 2<sup>1</sup>/<sub>2</sub>" D (42 cm L x 28 cm W x 6 cm D)

6901		
top	width 15"	depth 21 <sup>1</sup> /2"
	38 cm	55 cm
base	22"	
diameter	56	cm
height	30" – 38"	
range	76 cm – 97 cm	

### Mobile, Phlebotomy Work Station

- Easy-clean, vacuum-formed, gray, ABS, plastic top with textured finish and raised rim on all sides
- 5-leg, cast aluminum base with bumper guards
- 2" dual wheel, soft roll casters

6900		
top	width 15 <sup>3</sup> /4" 40 cm	depth 18" 46 cm
base diameter	<b>24</b> 61 c	
height range	29 <sup>1</sup> /2" – 36" 75 cm – 91 cm	

### Mobile, Phlebotomy Work Station with Bin

- Easy-clean, vacuum-formed, gray, ABS, plastic top with textured finish and raised rim on all side:
- 5-leg, cast aluminum base with bumper guards
- 2" dual wheel, soft roll casters
- One easy to remove drop-in bin/10<sup>3</sup>/<sub>4</sub>" L x 8<sup>1</sup>/<sub>4</sub>" W x 3<sup>1</sup>/<sub>2</sub>" D (28 cm L x 21 cm W x 9 cm D)

6900-В		
top	width 27 <sup>1</sup> /4" 70 cm	depth 18" 46 cm
base diameter	<b>24</b> 60.96	
height range	27 <sup>1</sup> /4" – 42 <sup>1</sup> /4" 69 cm – 107 cm	



# Half Round, Stationary, Padded Phlebotomy Stand

- Vinyl upholstered, padded surface
- Easy-clean, 10<sup>3</sup>/<sub>4</sub>" L x 8<sup>1</sup>/<sub>4</sub>" W x 3<sup>1</sup>/<sub>2</sub>" D plastic bin (28 cm L x 21 cm W x 9 cm D)
- Chrome plated steel pole with knob-lock height adjustment
- 5-leg, cast aluminum base with black, non-marking, nylon glides

6940		
top	depth 22"	radius width 11"
	56 cm	28 cm
base	23"	
diameter	58	cm
height	30"– 38"	
range	76 cm – 97 cm	







### Half Round, Stationary, ClintonClean™ Phlebotomy Stand

- ClintonClean<sup>™</sup> solid plastic top
- Easy-clean, 11" L x 8<sup>1</sup>/<sub>4</sub>" W x 3<sup>1</sup>/<sub>2</sub>" D plastic bin (28 cm L x 21 cm W x 9 cm D)
- Chrome plated steel pole with knob-lock adjustment
- 5-leg, cast aluminum base with black, non-marking, nylon glides

6950		
top	depth 22"	radius width 11 <sup>1</sup> /2"
	56 cm	29 cm
base	2	3"
diameter 58.42 cm		12 cm
height	30"	- 38"
range	76 cm – 97 cm	



6950 Demo



### TREATMENT CABINETS

### Molded Top, Bedside Cabinet

- Easy-clean, laminate base
- 1 self-closing drawer and door
- 1 adjustable shelf
- One-piece, vacuum-formed, gray, haircell textured top rimmed on all sides
- Laminate drawer glides on nylon rollers
- Concealed, adjustable, soft-close, door hinges

8711-A	width	depth	height	
	18"	16"	28 3/4"	
	44 cm	41 cm	73 cm	

#### Mobile, Molded Top, Bedside Cabinet

- Easy-clean, laminate base with plastic bumpers
- 1 self-closing drawer and door
- 1 adjustable shelf
- One-piece, vacuum-formed, gray, haircell textured top rimmed on all sides
- Laminate drawer glides on nylon rollers
- Concealed, adjustable, soft-close, door hinges
- Mounted on 2" dual wheel casters

8720-A	width	depth	height	
	18"	16"	29 <sup>1</sup> /4"	
	46 cm	41 cm	74 cm	

### **Moulded Top, Treatment Cabinet** with 2 Drawers and 2 doors

- Easy-clean, laminate base with plastic bumpers
- One-piece, vacuum-formed, gray, haircell textured top rimmed on all sides
- Smooth glide tracks for easy open and close
- Self-closing, smooth-glide, drawers with metal sides hold up to 75 lbs. (34 kg)
- Concealed, adjustable, soft-close, door hinges
- Cabinet is mounted on 3" dual wheel, swivel casters

8922-A	width	depth	height	
	241/2"	183/8"	35"	
	62 cm	47 cm	89 cm	

#### Moulded Top, Mobile, Equipment Cabinet

- Laminate cabinet section mounted on a stable, 5-leg black nylon base with dual wheel casters
- One-piece, vacuum-formed, gray, haircell textured top rimmed on all sides
- Mounted on a stable 5-leg black nylon base
- 2 self-closing, drawers with bumpers
- Ships knocked-down

8923-A	width	depth	height
	171/2"	63/4"	5"
	44 cm	17 cm	13 cm









#### Molded Top, Treatment Cabinet with 2 Doors & 1 Drawer

- Easy-clean, laminate base
- One-piece, vacuum-formed, gray haircell textured top rimmed on all sides,
- 1 adjustable shelf
- Self-closing, smooth-glide, drawer with metal sides holds up to 75 lbs. (34 kg)
- Concealed, adjustable, soft-close, door hinges

8821-A	width	depth	height	
	<b>24</b> <sup>1</sup> /2"	183/8"	35"	
	62 cm	47 cm	89 cm	

#### **Moulded Top, Mobile, Treatment Cabinet** with 2 Doors & 1 Drawer

- Easy-clean, laminate base with plastic bumpers
- One-piece, vacuum-formed, gray, haircell textured top rimmed on all sides
- 1 adjustable shelf
- Self-closing, smooth-glide, drawer with metal sides holds up to 75 lbs. (34 kg)
- Concealed, adjustable, soft-close, door hinges
- Cabinet is mounted on 3" dual wheel, swivel casters

8921-A	width	depth	height	
	241/2"	183/8"	35"	
_	62 cm	47 cm	89 cm	

#### Moulded Top, Treatment Cabinet with 5 Drawers

- Easy-clean, laminate base
- One-piece, vacuum-formed, gray, haircell textured top rimmed on all sides
- Smooth glide tracks for easy open and close
- Self-closing, smooth-glide, drawers with metal sides hold up to 75 lbs. (34 kg)

8805-A	width	depth	height
	<b>24</b> <sup>1</sup> /2"	183/8"	35"
	62 cm	47 cm	89 cm

#### Moulded Top, Mobile, Treatment Cabinet with 5 Drawers

- Easy-clean, laminate base with plastic bumpers
- One-piece, vacuum-formed, gray, haircell textured top rimmed on all sides
- Self-closing, smooth-glide, drawers with metal sides hold up to 75 lbs. (34 kg)
- Self-closing drawers with bumpers
- Cabinet is mounted on 3" dual wheel, swivel casters

3950-A	width	depth	height	
	<b>24</b> <sup>1</sup> /2"	183/8"	35"	
	62 cm	47 cm	89 cm	





8921-A





8950-A





800-441-9131 • 717-848-3519 Toll-Free Fax 866-522-1233 Fax 717-843-5871 www.clinton-ind.com